


# UniTrain-I Multimedia Desktop Lab

Learning. Experimenting. Understanding! Anywhere, anytime.







## **Table of Contents**

UniTrain-I – the Mobile Lab Combining Theory and Practice Learning. Experimenting. Understanding!	4
Blended Learning with UniTrain-I The Mobile Electronics Lab for Flexible Training	6
UniTrain-I Hardware System Components for Optimal Experimentation	8
UniTrain-I Software Open Experimenting Platform with Access to All Kinds of Courses and Instruments	10
LabSoft Classroom Manager Making Teaching Easier: Create Courses, Monitor Results, Administer Data	12
<b>More Than a Training System</b> The UniTrain-I Laboratory – the Total Solution	14
Electrical Power Engineering	16
Electrical Machines	22
Power Electronics	32
Training in Electrical Engineering and Electronics	38
Electronics	48
Communication Technology	60
Automatic Control Technology	86
Instrumentation	92
Digital Technology	98
Microcomputer	104
Automation Technology	108
Mechatronics	114
Automotive Technology	122

## UniTrain-I the Mobile Lab Combining Theory and Practice

### Learning. Experimenting. Understanding! Comprehensive, Simple, Safe

The UniTrain-I system is a powerful experiment and training platform for computer-based vocational and advanced professional training in the areas of electrical engineering and electronics.

UniTrain-I combines theory and practice resulting in a highly efficient and effective learning environment with multimedia diversity.









### Blended learning is making its way into vocational and advanced professional training and education

### The situation now:

There are massive changes underway in vocational training and education

- The useful time span for knowledge is constantly shortening
- Budgets are being cut
- Standards and demands are on the rise
- Continuous learning is becoming mandatory

#### The consequences:

- Traditional training and education materials no longer suffice
- Instead, these traditional materials are being supplemented by computer-based training methods and learning networks
- All of these various methods can be combined at will
- Allowing for optimum adaptation to individual learning situations
- Learning can take place anywhere, anytime
- Free access to course content via databases and networks
- Online administration by tutors





## **Blended Learning with UniTrain-I**

### The Mobile Electronics Lab for Flexible Training

The UniTrain-I from Lucas-Nülle is the electrical engineering and electronics lab which can be customised to fit any training and education concept. Simply configure your training and education concept in line with the following aspects:

Media	Methods	Persons	Location	Time
• Practical experiments	Standard class work	<ul> <li>Individual instruction</li> </ul>	• At school	Completely
• Animations	<ul> <li>Practical, hands-on</li> </ul>	• Group instruction	• At home	irrespective of time
• e-learning	lab work	<ul> <li>Class networking</li> </ul>	• At the workplace	
• Network or	Self-study			
stand-alone				



### UniTrain-I Combines Practical Experiments with Theoretical Knowledge.

### For the instructor or tutor:

This means the system can be configured freely in line with individual training concepts

### For the students:

This means an opportunity to acquire exhaustive knowledge and gain long-lasting know-how while still having fun

#### UniTrain-I

The configurable system customised to fit your professional training concept



## **UniTrain-I Hardware**

### System Components for Optimal Experimentation

The primary components of the system are the UniTrain-I interface and the UniTrain-I experimenters which are connected to the interface.

### **UniTrain-I interface**

- 32-bit processor
- Measurement data memory
- USB interface
- Integrated virtual instruments save you the cost of expensive external measuring instruments
- 2 analogue differential inputs
  - Band width 4 MHz
  - Time range 1  $\mu s$  to 10 s
  - Trigger with adjustable level, pre-trigger and single-shot
  - Sampling rate 40 Msamples/s
  - Meas. range 100 mV to 50 V  $\,$
  - Storage function, 2 x 32 Kbytes
- 16 digital input and outputs
- TTL/CMOS technology, 16-bit
- DC up to 100 kHz
- Analogue output
- Output voltage
- 10 V to +10 V
- DC frequency up to 1  $\ensuremath{\mathsf{MHz}}$
- Any programmable curve shape desired (8,000 sampling points)
- 8 relays
- Fixed voltages +/-15 V/5 V
- Variable three-phase supply
- LabView driver




### **UniTrain-I experimenter**

- Accommodates UniTrain-I experiment cards
- Simple interchange of experiment cards at the press of a button
- Accommodates an external multimeter, read out of measurement readings via IrDa port is also possible
- Supplies voltage to experiment cards
- Includes UniTrain-I bus output for connection to additional experimenters

### **UniTrain-I accessories**

- UniTrain-I multimeter with IrDa port
- Aluminium case to transport entire system
- Hard shell case to accommodate up to 24 experiment cards















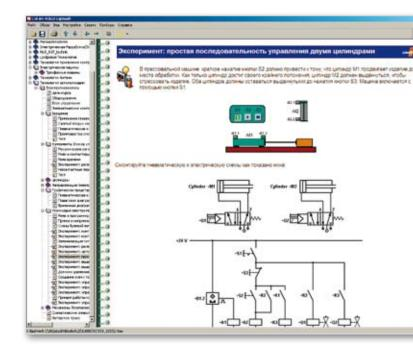
## **UniTrain-I Software**

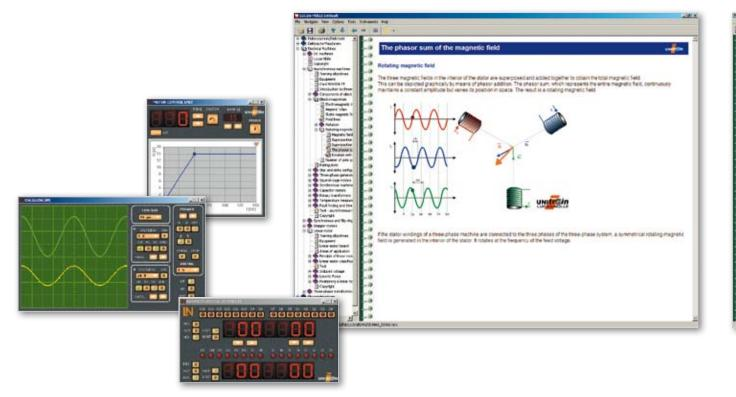
# Open Experimenting Platform with Access to All Kinds of Courses and Instruments

### LabSoft

LabSoft is the user interface needed to operate UniTrain-I, an open experimenting platform which permits access to all of the UniTrain-I laboratory media:

- Navigation window with tree structure for display and direct selection of all UniTrain-I courses
- Conducts experiments including documentation, evaluation and storage of the measurement results
- Virtual instruments for real-time measurement
  - Voltmeter, ammeter, multimeter
  - Dual-channel storage oscilloscope
  - Function, pulse and waveform generator
  - Three-way AC/DC power supply
  - Three-phase power supply
- Circuit design and simulation software

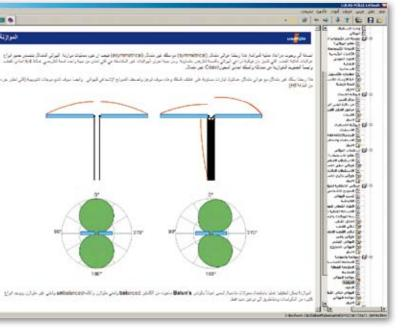




### LabSoft in a network

LabSoft supports both local installation on a user PC as well as installation on a central server allowing for intranet or internet accessibility. In order to facilitate integration into learning management systems, international standards were adhered to and complied with during the development of LabSoft.





### **UniTrain-I courses**

- HTML-based multimedia courses
- All courses in languages supported in HTML
- Animations and graphics designed to support learning
- Theory and lab experiments in a single training unit
- Results are documented
- Questions check knowledge level and depth

## LabSoft Classroom Manager

### Making Teaching Easier: Create Courses, Monitor Results, Administer Data

The LabSoft Classroom Manager is an extensive administration program designed especially for the UniTrain-I system and all its LabSoft courses.

Classroom Manager is comprised of the following program components:

### LabSoft Reporter:

Designed to monitor learning progress and generate statistics

### LabSoft Editor:

Designed for the creation and editing of courses and tests

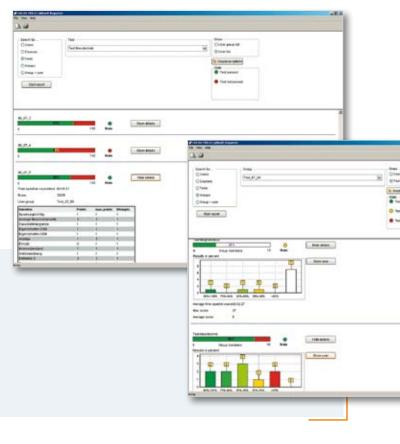
#### LabSoft Manager:

Designed to supervise students and manage courses in LabSoft



### LabSoft Reporter:

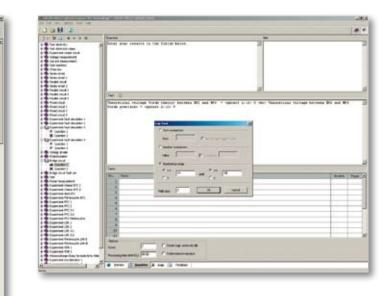
- Electronic evaluation of students' learning progress
- Graphic representation of results
- Graphic depiction of individual and group results
- Assessments for courses, tests, individual students or classes
- Extensive search functions for students, classes, courses or tests



### Your benefits

- Intuitive graphic interface for easy use
- Simple installation
- Usable in local networks or on stand-alone workstations
- Requires no additional database software
- Access protection via USB dongle

### Lucas-Nülle



### LabSoft Editor:

- HTML editor permitting easy editing of LabSoft courses and tests
- WYSIWYG and HTML views plus page preview
- Help for drafting courses and pages
- Editing of navigation tree per mouse click
- Format templates for various page styles
- Integrated tool facilitating compilation of exercises and questions for electronic tests
- Various question types: including selection of single or multiple answers, filling in the blanks and answer matching

### LabSoft Manager:

- Administration of LabSoft installation
- Management of any number of students and courses
- Creation and editing of courses and tests in LabSoft
- Creation and editing of users and groups
- Assignment of course work or tests in a class



Public Processing Statements and State							
Churten -							
	I MARANA SANA SANA SANA SANA SANA SANA SANA	Concernant Annual Concernant	These States States				
100 010,000	Lands ABLEL gifter land the test of the rest of	Bullet Byrners, Bellens	13 7 Barves Currentific edition				
100 Ph. (40)	Lotten MA, FLighten Texas Texas optimity?	But of Departure Restricts	(a) Photosi (Literation and photosic)				
100 216,048	LIGH BLT grow bern throwing send line enough	Rotting Spinstry, Betrinst	12 Y BATHER COMMONWERS				
the second	1203 Adult ghat have theres? any even upder	Buttin Sprang, Bellener	is Thereit General Barris				
100 00,000	Lating Adult (Black Late Section 1) See suppress releighted"	And on Dataset & Badares	of Therest Galacteria address				
100 04,000	Little Alt. 7. (Most Survey Waves Ballion to P.	Anna Balanta	as 7 kel-est 0,0 ke-side to				
100 010,000	LEAD RELEASED IN THE YORK DESIGN IT	Reco Deleven					
10 10,000	Latited, Will, J.L. Britshill States Wrong Statistics of F	Free Date one					
107 114, 124	LaDeb Kill, FLighter Daniel Years Texter Texter Internation	From Balturas	A Plantest Comparison in addition				
10.01	10100 KK, FL Brind Darry Tree Sectors 7	From Services	In Thefare Linkson Burgers				
100 114,71	GOLD MALE grow have "Cells Terrepes ?"	Care Synadige	(a) That and Turner data of the office of the other office o				
18 14,71	Lot 14. All PL (March Server Control Services) (*	Cana Increasings	in Thirteet Charlester				
100 Aug. 141	saide Martighet serve Revenue Service	States Includings	AL PROPERTY AND ADDRESS AND ADDRESS				
Add. (Pro., 1994)	OCAL PLEMATION WILLIAM BORNEY MARKET	Application includes	At 17 Barriel Culture Manual State				
100 Percent	Lotted All FL plant large Terraneterite?	Tenangenetis	an it but we can be able to				
100 Pop. 141	and the start against the or Take here easy	August Inclusions	an in the first ( ) and a subject				
100 (No. 1411	second matching from lane or Visiter Secondary 1, percent	Right Inclusion	as if haven's further details and the				
100 74.147	1200 KLFLBROW Serve Take Serverup 1, perf	Bight formulage	a Planet Children addit				
MR #18.145	USE KCELBERT Sever Table Service, Carel	Figher Technology	in Thefaot Islandshold				
100 100.100	saided Adult added inside Table Services 4 and	English Sectionings	in Teachers (unsering address)				
	1973-0 Mile Fright-Wilson Wasserson Territory 17	Barriet Minter	ton TheF-est College and Bart				
100 100 100	and in the Fughter law to Mean stand fails along if	Research Science	top // Inclusion ( Collector Date of the local d				
MI 84 148	(211) ALL I SHOW INTO MANAGEMENT TO THE P	Research Longing	on Planters Optimizing the second sec				
100 010,100	Link al. (. ghod inco warmen her say of	Manager Terring	the of the Party of The Party of the Owner, where the				
100.00	LOCAL MALE AREAS CARDS THAT WAS IN THAT AND T	down and the local	THE Y REPORT CLASSES IN MILLION				
100 Pt. 141	COURSE WALFLARMONT LANCE TRADE INCOME IN	But on the same	The of the Party California and the In-				
100 100.1.01	called MK. F. Block large Terminister on P	Brown a low lines.	And If the frame (Libble with model)				
10.00.00	Latitati Alka Fa (Belleville Sances The Disc Disc Particular V	Bold og Herten	and if had not included in some				
	LOAD BE FURNISHING COMPANY	Bridlage Marchael	THE PERSON NAMES AND ADDRESS.				
	Links all, F. gland lands Tree discontractory	Bud of Bullet	The Party Concerns and the second				
100 100,007	1904) ALL T. Blind have "Assesses 7	and a	City of Suffrage Content in Suffrage				
100 010,0071	1203 ML FL BRIST Inch Str. Laboration P	indexed a	tan / had not 20,000 and an in				
10.00.00	COLD MALE ARE DON'T AND A DECK OF	And a local division of the local division o	tion of the former Children and the state of the				
100 200,000	called AN. F. &R. W. Large "Advention P.	Advantual .	10 Photost Concerns and				
100 Doi: 100	Loting Marris (Short) loo to "hannaha if"	And and a second	(1) Thefait further the second				
22-	Links 63. Fighter laws "Annuals 1 per"	A MARKING MARKAN AND A MARKAN AND	On The Party Public will write the				
10 10.00	COLUMN AND ADDRESS OF A DECISION OF	a local de la companya de la	the Charlest Contraction of the second				
A 14.14	Land Intel (and their W1) factored (places) (and the a lag"	a leader to	the Print of Street and Street				
100 010.000	100x0 MALE glind Darm Manufer F	a destruction of the second se	the View of the other state				
10.00	LOUGH NEL PL BRIEF CAPTE Manufacture 107	Address of the local data	the Property Contraction of the sector				
100 00.000	Londo Harris Barris Inner Statement IV	dependent of	Contract Contract State				
A 10.00	Links, etc. F. Short Jayre Televis Televisor F	James a Television	In Charlest College All and the				
10.0	Lot Ab. F. glint land they have been by	Jamenia farmatur	In Printed Linescond autour				

### Article no.: SO2001-5A, consisting of:

1 x CD-ROM with installation software 1 x USB dongle

## **More Than a Training System**

### The UniTrain-I Laboratory – the Total Solution

Server PC: Centrally administered training software and data /

### Presentation tools:


Work through complex topics and experiments or summarize entire lessons jointly with the whole class

## Everything under control with the LabSoft Classroom Manager:

Manage individual users, groups and courses, check progress levels, edit existing courses and create your own course material

### Workstations:

Well-structured course software uses text, graphics, animations, experiments and test questions to provide solid training and expertise



### **Multimedia desks:** Network connections and power supplies disappear inside channels located under sliding desktops

## **Electrical Power Engineering**

Photovoltaics Transient Processes in DC and AC Networks Fuel Cell Technology





#### UniTrain-I system

- Comprehensive, portable laboratory
- Multimedia courses
- High-tech measurement and control interface
- Theory and practice in one package



#### UniTrain-I interface with USB

- Oscilloscope with 2 analog differential inputs
- Sampling rate of 40 Msamples/s
- 9 measuring ranges from 100 mV - 50 V
- 22 time ranges from 1  $\mu s$  10 s
- 16 digital inputs/outputs
- Function generator for frequencies up to 1 MHz
- 8 relays for fault simulation



#### **UniTrain-I experimenter**

- Receptacle for experiment cards
- Experiment power supply of ±15 V, 400 mA
- Experiment power supply of 5 V, 1 A
- Variable direct or three-phase current, 0 20 V, 1 A
- IrDa interface for multimeters
- Serial interface for additional experiment cards



#### Integrated measuring equipment and power supplies

- Function generators, ammeters, voltmeters
- 2-channel storage oscilloscope
- Solar meter
- Transient analyzer
- X-Y recorder
- ... and many other instruments

### LabSoft training and experiment software

- Comprehensive theory
- Animations
- Interactive experiments with instructions
- Independent navigation
- Documentation of measurement results
- Knowledge test



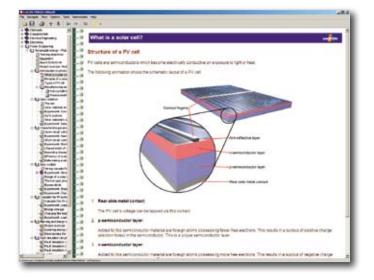
## **Photovoltaics**


### Solar Radiation Function and Efficiency of Solar Cells PV System Concepts

Depletion of fossil energy resources and increasing global warming have lead to a re-thinking of energy production techniques. Electricity generation from renewable energy such as wind and solar radiation is an ever more important, high-growth sector.

### **Training contents**

- Introduction to the design and function of solar cells
- Basic concepts related to solar radiation
- Measurement of open-circuit voltage and short-circuit current
- Operation of solar cells connected in series and parallel
- Determining a solar cell's efficiency
- Investigating a solar facility's operation in direct and storage mode







## **Transient Processes in DC and AC Networks**

### Switching Operations Various Loads Comprising R, L, and C Transient Recorder

Switching operations in power distribution networks can lead to critical operating conditions or even grid failure in extreme cases. A knowledge of current and voltage conditions at the instant of switching helps avoid malfunctions.

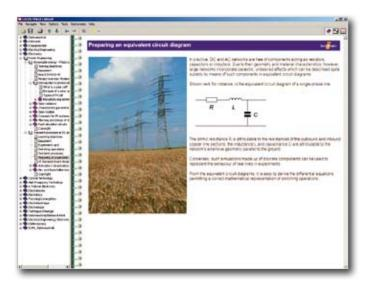
### **Training contents**

- Description of an electrical line's simple, equivalent circuit diagram
- Measurement of current and voltage characteristics during switching operations
- Investigating turn-on and turn-off processes during a supply of direct and alternating voltages
- Investigating turn-on and turn-off processes under various loads comprising R, RL, RC and RLC



### Article no.: SO4204-3B, consisting of

- 1 x CD with "Transient processes in DC and AC networks" course
- 1 x Experiment card "RLC line simulation"





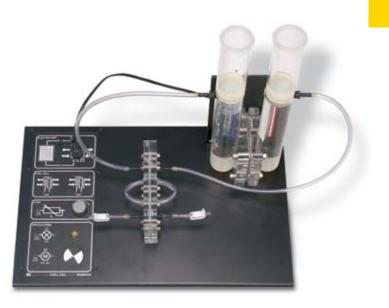
## **Fuel Cell Technology**

### Faraday's Laws V-I Characteristics Electrolyser

Besides wind and solar energy, fuel cells are a further, clean energy source of the future. Though its breakthrough is still prevented by unresolved issues concerning the handling of the hydrogen necessary for operation, this technology holds a lot of potential for the future.

### **Training contents**

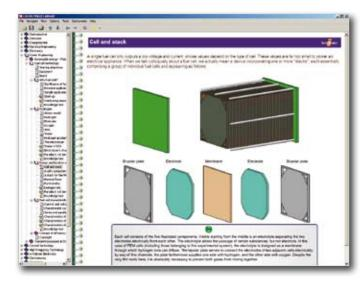
- Introduction to the design and function of fuel cells
- Recording of characteristics
- Description of the chemical processes occurring during electrolysis
- Determining a fuel cell's efficiency
- Investigating series and parallel connections of fuel cells
- Recording an electrolyser's V-I characteristic



#### Article no.: SO4204-3C, consisting of

1 x CD with "Fuel cell technology" course 1 x Experiment board "Fuel cells"

Optional: Article no.: SO4203-2V Aluminium carry case for the experiment board





### Lucas-Nülle

## **Electrical Machines**

DC Machines AC Machines Asynchronous Machines Synchronous Machines Linear Motors Stepper Motors Electronically Commutated Brushless DC (BLDC) Motors



### Learning and experiment software

- Comprehensive theory
- Animations
- Interactive experiments with instructions
- Tests of knowledge



Integrated power supply

- Safety ensured by safety extralow voltage
- Short-circuit proof
- Variable three-phase power supply 14 V/24 V, 1 A, 0 ... 150 Hz
- Variable DC power supply -24 V ... 24 V, 1 A



### Integrated measuring instruments

- Multimeter, oscilloscope, etc.
- Measurement of line and phase variables
- Speed measurement using a stroboscope
- Displays with virtual instruments



#### Rotors

- 7 different rotors
- Interchangeable without the use of tools
- Rotor windings connected via 2-mm sockets
- Quick tensioning screw for optional accessories



### Control unit, relays

- Computer-controlled fault simulation
- Automated processes
- Parameter setting via virtual control units
- External/internal connection via UniTrain-I bus



#### Stators

- Open design replacing cutaways
- Coloured stator windings
- Interchangeably connectable, open winding ends
- Monitoring by temperature sensor



## **DC Machines**

### Shunt-wound Machines Series-wound Machines Compound-wound Machines Universal Machines

Although DC machines are becoming less and less popular in industrial practice, they still represent an introduction to the topic of electrical machines.

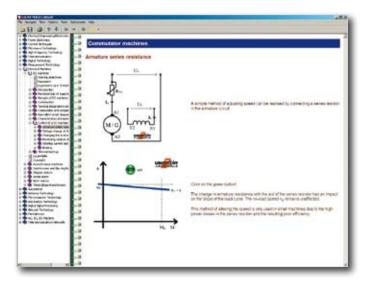
#### **Training contents**

- Connection of a DC machine
- Start-up experiments
- Setting neutral zone
- Investigation of field-weakening response
- Introduction to methods of open-loop speed control
- Experiments on generator and braking operation



#### Article no.: SO4204-7S, consisting of

- 1 x CD with "DC machines" course
- 1 x Experiment card "DC machines"
- 1 x Rotor
- 1 x LED stroboscope





## **Three-phase Transformer**

### Models Connection Types Load Response

Transformers are electrical machines used to transform AC or three-phase voltages into voltages that are higher or lower. Three-phase transformers are particularly important in the area of electrical power transmission.

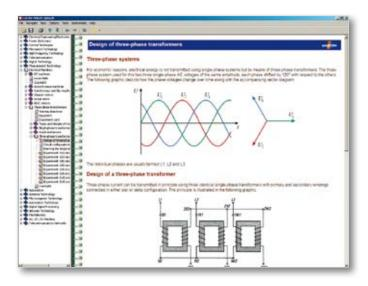
### **Training contents**

- Introduction to the principle of transformers and their equivalent circuit diagrams
- Investigating load response of single-phase transformers in single- and four-quadrant operation
- Recording current and voltage with and without load
- Investigation of transformation ratio
- Investigation of various loads with various vector groups
- Investigation of various vector groups with unbalanced loads
- Determining short-circuit voltage



#### Article no.: SO4204-7Y, consisting of

- 1 x CD with "Three-phase transformer" course
- 1 x Experiment card "Three-phase transformer"





## **Asynchronous Machines**

Squirrel-cage Rotors Permanent Magnet Motors Capacitor Motors Short-circuit Rotors Variable Transformers

Due to their enormous popularity, asynchronous machines are extremely important, and this is certainly the case when training electrical engineers.

### **Training contents**

- Generation of static and rotating magnetic fields
- Voltage and current measurements on a stator
- Connection of a stator in star and delta configuration
- Differences between various rotor types
- Response during start up and field weakening
- Fault simulation



#### Article no.: SO4204-7T, consisting of

- 1 x CD with "Asynchronous machines" course 1 x Experiment card "Asynchronous machines" 3 x Rotors
- Ale real with the integral of the real of



## **Synchronous Machine**

### Slip-ring Rotor Machines Synchronous Machines Reluctance Motors

Reluctance machines are the motors of the future. Nowadays three-phase machines with synchronous and slip-ring rotors are extremely widespread and popular.

### **Training contents**

- Explanation of the technology and its practical applications
- Derivation of the physics needed to understand the machine
- Starting machines with starter resistors as well as variable frequency
- Controlling speed
- Various experiments on the following aspects:
  - Motors with slip-ring rotor
  - Effects of open or connected rotor windings
  - Effect of varying exciter voltage



#### Article no.: SO4204-7U, consisting of

- 1 x CD with "Synchronous and slip-ring rotor machine" course
- 1 x Experiment card "Stator"
- 3 x Rotors
- 1 x LED stroboscope





## **Linear Motor**

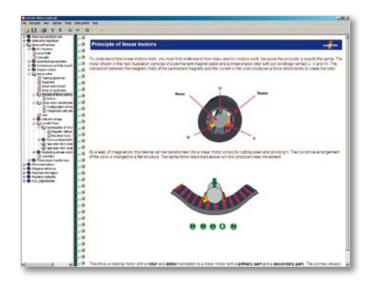
### Function Applications Positioning


Linear motors are extremely effective for any application that requires linear motion. They are being used more and more also in modern automation applications.

### **Training contents**

- Design, function and operating response of linear motors
- Meaning of the terms "Lorentz force" and "induced voltage"
- Areas of application for linear motors
- Various types of linear motor
- Advantages and disadvantages of linear motors compared to rotating machines
- Determining motor constants
- Positioning with a linear motor
- Methods of determining position (encoders, Hall sensors)
- Difference between absolute and relative positioning
- Determining position with the aid of analogue Hall sensors







#### Article no.: SO4204-7X, consisting of

1 x CD with "Linear motor" course

1 x Experiment board "Linear motor"

Optional: Article no.: SO4203-2V

Aluminium carry case for experiment board



## **Stepper Motor**

### Models Operating Principle Positioning

Stepper motors make for a low-cost solution to positioning requirements. They are thus produced in large numbers and deployed in a multitude of products.

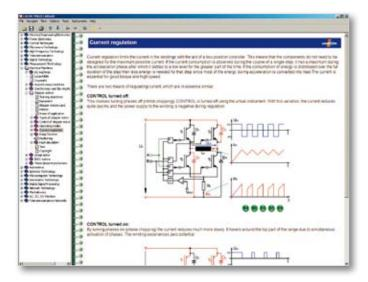
### **Training contents**

- Demonstration of the theoretical background behind stepper motor technology using animations and experiments
- Including controlling principles
- Illustration of the differences between two current-limiting procedures
- Limitations of stepper motors
- Complex positioning assignments



#### Article no.: SO4204-7W, consisting of

- 1 x CD with "Stepper motor" course
- 1 x Experiment card "Stepper motor"





## **BLDC Motor**

### Function Position Detection Automatic Control

Brushless direct current (BLDC) motors are being used in various areas and applications. BLDC motors operate like synchronous motors.

### **Training contents**

- Design and function of a motor and control electronics
- Investigation of a sensor system
- Investigation of a motor's power circuitry
- Design of torque- and speed-controlled drives
- BLDC motor as a servo motor



#### Article no.: SO4204-7Z, consisting of

1 x CD with "BLDC motor" course

1 x Experiment card "BLDC motor"





## **Power Electronics**

Line-commutated Converters Self-commutated Converters Frequency Converters Power Factor Correction (PFC)



#### UniTrain-I system

- Comprehensive portable laboratory
- Multimedia courses
- High-tech measurement and control interface
- Theory and practice in conjunction



### UniTrain-I interface with USB interface

- Oscilloscope with 2 analogue differential inputs
- Sampling rate 40 Msamples/s
- 9 measuring ranges 100 mV - 50 V
- 22 time ranges 1 µs 10 s
- 16 digital inputs/outputs
- Function generator for frequencies up to 1 MHz
- 8 relays for fault simulation



### UniTrain-I experimenter

- Accommodates experiment cards
- Experiment voltage supply ± 15 V, 400 mA
- Experiment voltage supply 5 V, 1 A
- Variable DC or three-phase source 0 ... 20 V, 1 A
- IrDa interface for multimeter
- Additional serial interface for cards



### LabSoft training and experiment software

- Huge selection of courses
- Comprehensive theory
- Animations
- Interactive experiments with instructions
- Free navigation
- Documentation of experiment results
- Tests



### Integrated measuring equipment and power supplies

- Multimeters, ammeters, voltmeters
- Dual-channel storage oscilloscope
- Function generator and waveform generator
- Three-way AC/DC power supply
- Three-phase power supply
- ... and many other instruments



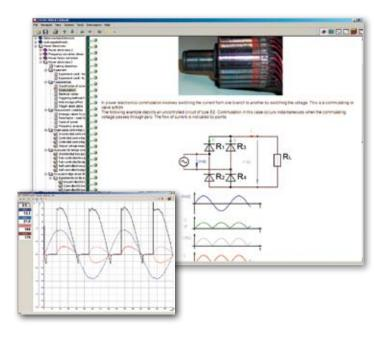
## **Line-commutated Power Converters**

### Uncontrolled Rectifiers Controlled Rectifiers AC Controllers/Three-phase Controllers

Having become an integral part of our daily lives, power electronics is what makes it possible to have modern dimmers for halogen lights, variable-speed drills and adjustable electric heating, to quote a few examples. For this purpose power semiconductors like diodes, thyristors and power transistors are used.

### **Training contents**

- Measurable variables in power electronics
- Power semiconductors and their control
- Design and operation of single-phase and three-phase rectifiers
- Recording operating characteristics of uncontrolled converter circuits
- Recording control and operating characteristics for semicontrollable converter circuits
- Fully controllable converter circuits
- Recording of control and operating characteristics for singlephase and three-phase AC power controllers
- Measurement and analysis of the performance of converter circuits
- Analysis of variables using FFT





#### Article no.: SO4204-7N, consisting of

- 1 x CD with "Line-commutated power converters" course
- 1 x Experiment card "Line-commutated converter"
- 1 x Experiment card "Load line-commutated converter"



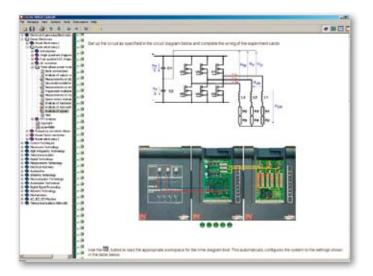
## **Self-commutated Power Converters**

### PWM Single-quadrant and 4-quadrant Controllers Single- and Three-phase Power Inverters

The number of variable-speed drives on modern machines is increasing steadily due to rising technological demands and the advent of advanced, economical converters. Today, these converters make use of pulse-width modulation (PWM).

### **Training contentss**

- PWM for the generation of variable DC and AC voltage
- Investigation of load response in single- and four-quadrant operation
- Recording of control and operating characteristics in singleand four-quadrant operating modes
- Measurements of signal characteristics of power inverters during amplitude and signal modulation
- Design and function of three-phase power inverters
- Block commutation, sine, super-sine and space vector modulation for the generation of three-phase voltages
- Analysis of the various modulation methods based on signal waveform measurements
- Comparison of various modulation methods using Fourier analysis (FFT)





#### Article no.: SO4204-7M, consisting of

- 1 x CD with "Self-commutated power converters" course
- 1 x Experiment card "Self-commutated converter"
- 1 x Experiment card "Load self-commutated converter"



## **Frequency Converter Drives**

### Intermediate Circuit Inverters Speed Adjustment

Frequency converters permit low-loss and continuous adjustment of the speed of asynchronous three-phase motors. Besides serving to control and protect motors, these devices also perform process automation functions nowadays.

### **Training contents**

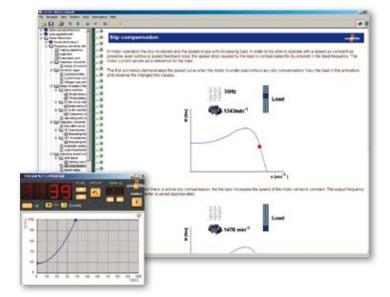
- Classification of frequency converters
- Design of modern frequency converters
- Generation of intermediate circuit voltage
- Recording V/f characteristics and boost
- Need for speed ramps
- Operation of three-phase motors in conjunction with frequency converters
- Design and function of brake choppers
- Optimisation of speed-controlled drives
- Introduction to so-called "87-Hz technology"
- Recording and analysis of currents, voltages and power levels



#### Article no.: SO4204-7P, consisting of

1 x CD with "Frequency converter drives" course 1 x Experiment card "Intermediate circuit for frequency converters"

The following courses are required in addition: SO4204-7M Power electronics 2 – "Self-commutated power converters" SO4204-7T Electrical machines 2 – "Asynchronous machines"





## **Active Power Factor Correction**

### Active PFC Automatic Control Fourier Analysis

Nowadays every power supply built into a computer is equipped with a power factor correction circuit (PFC). The reason for this is the existence of a Europe-wide standard requiring that, as of a certain power classification, any consumer drawing current from the mains in such a way that the current consumption is not linearly proportional to the voltage characteristic must be equipped with a power factor correction circuit.

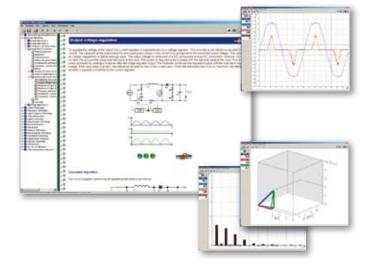
### **Training contents**

- Reasons for using power factor correction circuits
- How power factor correction works
- Areas of application for power factor correction
- Active and passive power factor correction
- Design and function of an active power factor correction circuit
- Comparison with conventional bridge rectifier circuits
- Recording and analysis of currents, voltages and power levels
- Analysis of variables involved using FFT



### Article no.: SO4204-7Q, consisting of

- 1 x CD with "Active power factor correction (PFC)" course
- 1 x Experiment card "Power factor correction (PFC)"





## **Electrical Engineering**

Direct Current Alternating Current Three-phase Current Measurement Using a Multimeter Magnetism Electromagnetic Compatibility Circuit Analysis





#### UniTrain-I system

- Comprehensive portable laboratory
- Multimedia courses
- High-tech measurement and control interface
- Theory and practice in conjunction



### UniTrain-I interface with USB interface


- Oscilloscope with 2 analogue differential inputs
- Sampling rate 40 Msamples/s
- 9 measuring ranges 100 mV - 50 V
- $\bullet$  22 time ranges 1  $\mu s$  10 s
- 16 digital inputs/outputs
- Function generator for frequencies up to 1 MHz
- 8 relays for fault simulation



### UniTrain-I experimenter

- Accommodates experiment cards
- Experiment voltage supply ± 15 V, 400 mA
- Experiment voltage supply 5 V, 1 A
- Variable DC or three-phase source 0 ... 20 V, 1 A
- IrDa interface for multimeters
- Additional serial interface for cards





### LabSoft training and experiment software

- Huge selection of courses
- Comprehensive theory
- Animations
- Interactive experiments with instructions
- Flexible navigation
- Documentation of experiment results
- Tests



### Integrated measuring equipment and power supplies

- Multimeters, ammeters, voltmeters
- Dual-channel storage oscilloscope
- Function generator and waveform generator
- Three-way AC/DC power supply
- Three-phase power supply
- ... and many other instruments




## **DC Technology**

### Current Voltage Resistance

Acquire a practical knowledge of voltage, current and resistance - the fundamentals of electrical engineering. The course clearly explains the basic laws of electrical engineering by means of numerous experiments that are easy to understand and are illustrated by animations and text.

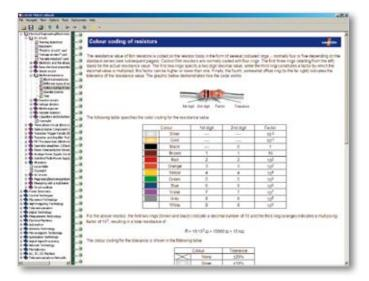
### **Training contents**

- Basic terminology: electric charge, electric field, current, voltage, resistance and power
- Using power supplies and measuring instruments
- Experimental demonstration of Ohm's law and Kirchhoff's laws
- Measurements involving series and parallel resistor circuits and voltage dividers
- Recording of characteristics for variable resistors (LDR, NTC, PTC, VDR)
- Investigation of coils and capacitors in DC circuits
- Fault simulation



#### Article no.: SO4204-4D, consisting of

- 1 x CD with "DC technology" courses
- 1 x Experiment card "Resistor circuits" 1 x Experiment card "Voltage dividers"
- 1 x Experiment card "Variable resistors"






## **AC Technology**

### Inductance Capacitance Oscillating Circuits/Transformers

How do coils and capacitors respond to alternating current? What is an oscillating circuit and how does a transformer work?

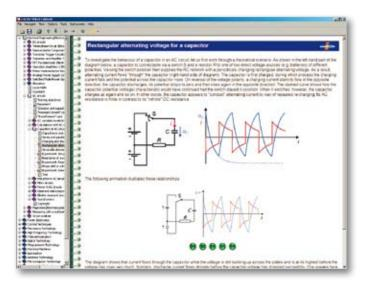
### **Training contents**

- Characteristics for periodic or sine-wave signals
- Use of vector diagrams
- Experimental determination of reactance for coils and capacitors
- Explanation of active, reactive and apparent power
- Frequency response of simple filter circuits
- Electrical resonant circuits: resonance, quality, band width and cut-off frequencies
- Measurement of frequency response for series and parallel resonant circuits
- Measurements with and without load or with short circuit
- Frequency response of transformers and repeaters
- Fault simulation



#### Article no.: SO4204-4F, consisting of

- 1 x CD with "AC technology" course
- 1 x Experiment card "Inductors and capacitors" 1 x Experiment card "Oscillating circuits"
- 1 x Experiment card "Transformers"






# **Three-phase Technology**

### Star and Delta Circuits **Three-phase Current Generators**

Three-phase current plays a vital role in energy and drive technology, more specifically in the generation and transmission of electrical energy, and operation of powerful industrial machines.

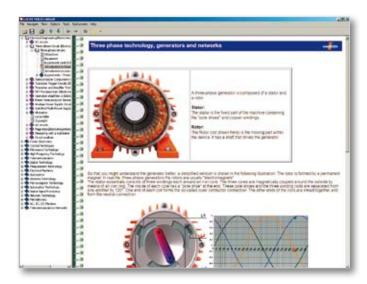
### **Training contents**

- Measurement of phase-to-phase and line-to-line properties
- Experimental determination of laws relating to phase-to-phase and line-to-line properties
- Resistive and capacitive loads in star (Y) and delta circuits
- Phase shift between phase-to-phase and line-to-line properties
- Measurement of equalising current in neutral conductors
- Effect of breaks in a neutral conductor
- Current and voltage measurement under balanced and unbalanced loads
- Power measurement for a three-phase load



#### Article no.: SO4204-4H, consisting of

- 1 x CD with "Three-phase technology" course
- 1 x Experiment card "Three-phase circuits" 1 x Experiment card "Three-channel oscilloscope"





## **Conducting Measurements** with a Multimeter

## Current Measurement Voltage Measurement Measurements on Resistors and Diodes

This course teaches proper and safe measurement using conventional multimeters by means of numerous measurement exercises and animated illustrations.

### **Training contents**

- Introduction to multimeter controls
- Hazards when measuring electrical circuitry
- Measurement of DC and AC voltage using a multimeter
- Measurement of DC and AC current using a multimeter
- Measurements on resistors and diodes
- Zero calibration and continuity testing
- Setting measuring ranges
- Possible sources of measurement errors
- Identification of unknown components in a circuit by means of voltage and current measurement



#### Article no.: SO4204-4B, consisting of

- 1 x CD with "Conducting measurements with a multimeter" course
- 1 x Experiment card "Test components"
- 1 x Multimeter "Multi 13S"





## Magnetism/Electromagnetism

### Magnetic Fields Induction Circuit Components

Magnetism and electricity are closely interlinked, many electrical components making use of the effects of electromagnetism.

### **Training contents**

- Magnetism: magnetic poles, magnetic field, field lines and field strength
- Hard and soft magnetic materials, hysteresis
- Investigation of magnetic field around a current carrying conductor
- Investigation of magnetic field around a coil (containing air, or a ferrite core)
- Electromagnetic induction and the Lorentz force
- Design and function of a transformer
- Investigation of a transformer under various loads
- Design and function of electromagnetic components: relays, reed switches, Hall switches
- Investigation of applied circuits



#### Article no.: SO4204-4A, consisting of

- 1 x CD with "Magnetism" course
- 1 x Experiment card "Magnetism and electromagnetism"






# **Electromagnetic Compatibility**

## Coupling Effects Immunity to Interference Standards

The various aspects of electromagnetic compatibility play a major role in the development and fault analysis of circuits. These aspects include coupling effects within the circuit itself as well as external or internal sources of interference.

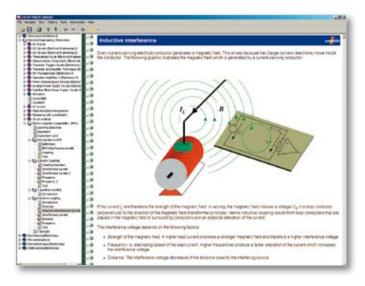
### **Training contents**

- The meaning of electromagnetic compatibility (EMC)
- Description of electromagnetic coupling effects
- Natural and man-made sources of electromagnetic interference
- European EMC standards and guidelines
- Investigation of galvanic coupling between parallel tracks
- Investigation of capacitive coupling between parallel tracks
- Investigation of inductive coupling between parallel tracks
- Ways of improving electromagnetic compatibility of a circuit
- Ways of improving a circuit's immunity to interference



#### Article no.: SO4204-4K, consisting of

- 1 x CD with "Electromagnetic compatibility" course
- 1 x Experiment card for "Electromagnetic compatibility"





# **Electrical Network Analysis**

### Rearrangement of Component Networks Equivalent Sources Superposition Principle

Even though various wide-ranging tools for circuit analysis exist in this day and age, the efficient use of such tools still requires a fundamental knowledge of circuit analysis techniques. This course introduces a variety of analytical methods for determining the distribution of voltage and current even in quite complex circuits and subjects them to experimental investigation.

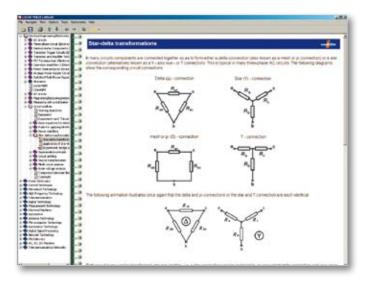
### **Training contents**

- Use of Kirchhoff's laws for resistor networks
- Analysis of resistor combinations using Kirchhoff's laws
- Power matching for resistor combinations
- Star-delta modification
- Superposition principle
- Equivalent circuits for current and voltage sources
- Simplification of a resistor network with 2 sources using Millman's theorem
- Conversion of equivalent voltage source to current source
- Mesh (loop) analysis and nodal analysis

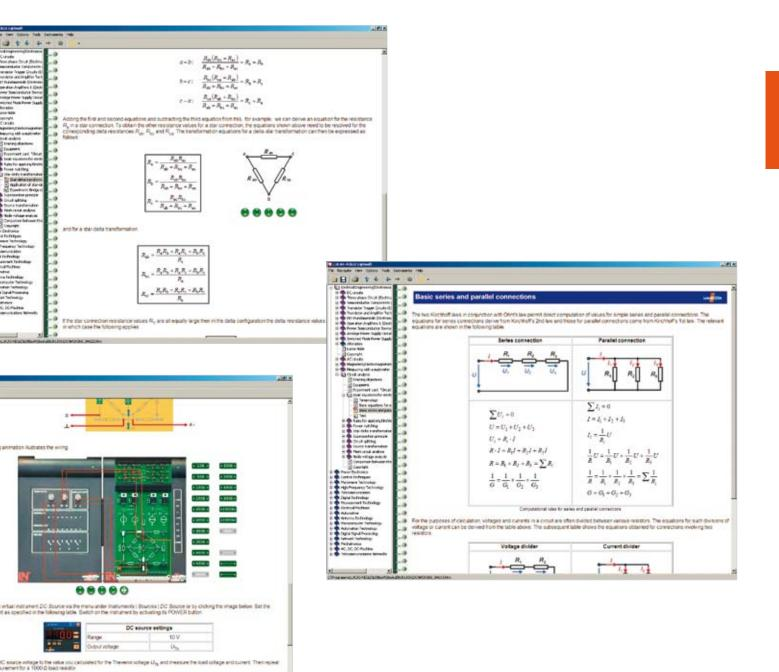


#### Article no.: SO4204-4C, consisting of

- 1 x CD with "Electrical network analysis" course
- 1 x Experiment card "Circuit analysis"
- 1 x Circuit board with pluggable resistors








## **Electronics**

Semiconductor Components Transistor Circuits Operational Amplifiers Power Semiconductors Power Supplies Circuit design PCB Layout



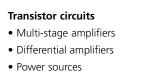


### Semiconductor components

- Diodes
- Transistors
- Opto-electronic elements
- Field-effect transistors







• Multivibrator circuits

**Power semiconductors** 

• TRIACs

• IGBTs


• MOSFETs

• Thyristors



### **Operational amplifiers**

- Inverted and non-inverted mode
- Adders
- Comparators
- Schmitt triggers



Power supply circuits

- Rectifiers
- Filter circuits
- Voltage regulators
- Voltage multipliers




## **Semiconductor Components**

## Diodes Transistors Opto-electronic Elements

A knowledge of the properties and functions of electronic components serves as a basis for understanding and analysing electronic and integrated circuits.

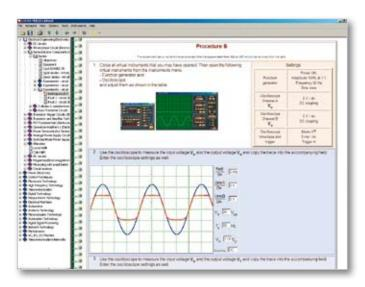
### **Training contents**

- Designs, properties and characteristic parameters of diodes
- Valve and rectifying capabilities of diodes
- Recording static and dynamic characteristics of various diodes
- Determining various properties of germanium, silicon and Zener diodes
- Zener diodes in limiter or stabiliser circuits
- Properties and characteristic of an LED
- Investigation of switching properties and characteristics of photodiodes
- Investigation of a light barrier circuit
- Basic transistor circuits using bipolar transistors
- Setting the operating point of a transistor circuit
- Fault simulation



#### Article no.: SO4204-5A, consisting of

- 1 x CD with "Electronics" courses
- 1 x Experiment card "Diodes"
- 1 x Experiment card "Zener diodes and opto-electronic elements"
- 1 x Experiment card "Basic transistor circuits"





## **Field-effect Transistors**

### Source/Drain-follower Circuits

Field-effect transistors (FET) are increasingly replacing bipolar transistors. Produced more easily and cheaply than bipolar transistors, FETs also consume less power and give rise to less heat losses. Accordingly, FETs play a predominant role in integrated circuits and power electronics.

### **Training contents**

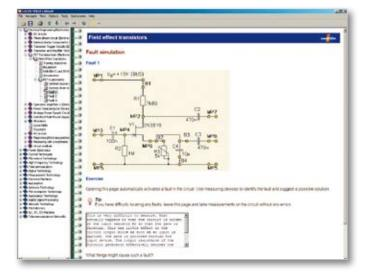
- Design and function of an FET
- FET terminals: source, drain, gate
- Explanation of the terminology n-channel and p-channel
- Determining the gain of an FET in source and drain follower circuits
- Investigation of an FET with negative feedback in AC or DC circuits
- Comparison with the electrical properties of circuits with bipolar transistors or FETs
- Fault simulation



#### Article no.: SO4204-5K, consisting of

1 x CD with "Electronics" courses

1 x Experiment card "Field-effect transistors"






## **Transistor and Amplifier Technology**

### Multi-stage Amplifiers **Differential Amplifiers Power Sources**

Amplifier circuits are used in almost every electronic device. They are employed wherever signals with low amplitudes need to be boosted, in transmission, instrumentation and audio/video technology.

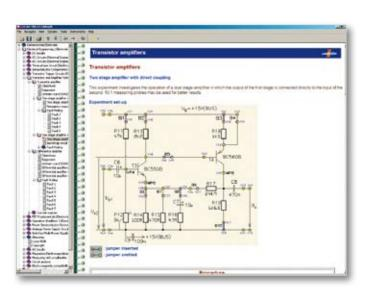
### **Training contents**

- Measurement of voltage gain from a single amplifier stage
- Gain and frequency response of a multi-stage amplifier
- Capacitive and galvanic coupling of amplifier stages
- Function and operation of a differential amplifier
- Calibrating offset for a differential amplifier
- Response of a differential amplifier to symmetric or asymmetric voltages
- Function of a constant current source
- Investigation of load response for constant current sources using bipolar transistors or FETs
- Fault simulation



#### Article no.: SO4204-5H, consisting of

- 1 x CD with "Electronics" courses
- 1 x Experiment card "Multi-stage amplifier" 1 x Experiment card "Differential amplifier"
- 1 x Experiment card "Power sources"






## **Transistor Multivibrators**

### Multivibrators: Astable/Bistable/Monostable Multivibrators

Transistor multivibrators are of paramount significance in digital technology. They serve as basic building blocks for memory modules, as well as clock and pulse generators.

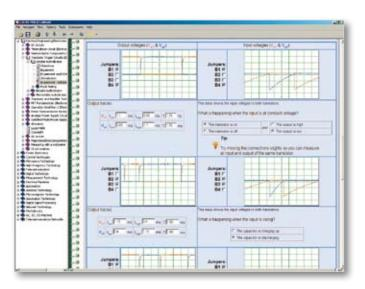
### **Training contents**

- Function of astable, bistable and monostable multivibrators
- Measurement of signal waveforms at the input and output of the circuits
- Investigation of dynamic response of multivibrators to input configurations
- Effect of various input configurations on the dynamic response of multivibrators
- Investigation of multivibrator switching response to pulsed or square-wave inputs
- Investigation of multivibrator switching response to an input produced by a key switch
- Fault simulation



#### Article no.: SO4204-5D, consisting of

- 1 x CD with "Electronics" courses
- 1 x Experiment card "Astable multivibrator" 1 x Experiment card "Bistable multivibrator"
- 1 x Experiment card "Monostable multivibrator"






# **Operational Amplifiers**

### **Basic Circuits Precision Sources Active Filters**

Operational amplifiers have assumed a major role in analogue electronics. These highly integrated, economically manufactured, versatile components constitute an important area of training in electronics.

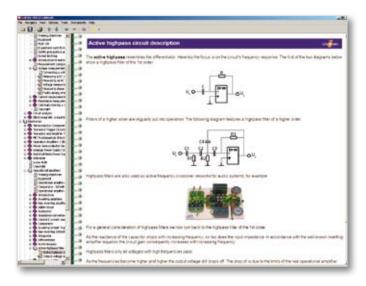
### **Training contents**

- Design and function of operational amplifiers
- Circuit diagrams and basic circuits for operational amplifiers
- Measurement of an operational amplifier's characteristic and limiting values: Frequency response, gain
- Investigation of typical, analogue computing circuits: Adder, subtracter, integrator and differentiator
- Assembly and measurement of precision voltage sources and constant current sources
- Assembly and measurement of typical application circuits: Impedance converter, precision rectifier, comparator and Schmitt trigger
- Investigation of active filter circuits
- Troubleshooting



#### Article no.: SO4204-5M, consisting of

- 1 x CD with "Operational amplifier" course
- 1 x Experiment card "Operational amplifiers" 1 x Experiment card "Comparator"
- 1 x Experiment card "Operational amplifier applications"





## **Power Semiconductors**

### TRIACs/Thyristors IGBTs/MOSFETs

Power electronics are mainly implemented nowadays with the help of semiconductor components. Accordingly, knowledge of power semiconductors is an important prerequisite for a sound grasp of systems incorporating power electronics.

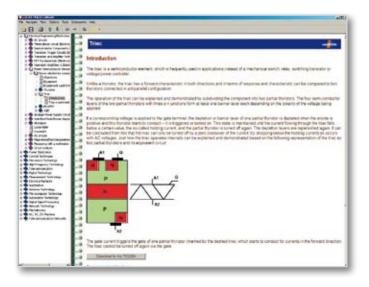
### **Training contents**

- Design and function of thyristors
- Design and function of TRIACs
- Design and function of MOSFETs
- Design and function of IGBTs
- Thyristor circuit response: load, conducting and non-conducting states, transmission response
- TRIAC circuit response: load, conducting and non-conducting states, transmission response
- Determining threshold voltage for a MOSFET
- Investigation of switching response and driving power for a MOSFET
- Determining threshold voltage for an IGBT
- Investigation of switching response and driving power for an IGBT



#### Article no.: SO4204-5P, consisting of

- 1 x CD with "Electronics" courses
- 1 x Experiment card "Power semiconductors"





## **Analogue Power Supplies**

### Rectifiers Voltage Regulators Voltage Multipliers

Properly designed power supply circuits are an important prerequisite for safe and reliable operation of electronic devices.

### **Training contents**

- Half-wave and bridge rectifiers
- Mean and RMS values, form factor and ripple
- Output smoothing circuits
- Measurement of characteristic parameters for a half-wave rectifier
- Investigation of a voltage multiplier circuit with and without load
- Measurement of how ripple depends on the load
- Darlington transistors
- Fixed voltage regulator with series control transistor
- Shunt-type transistor used as a variable voltage regulator
- Static and dynamic regulating quality of transistorised voltage regulators
- Fault simulation



#### Article no.: SO4204-5R, consisting of

- 1 x CD with "Electronics" courses
- 1 x Experiment card "Rectifier circuits"
- 1 x Experiment card "Voltage multiplier"
- 1 x Experiment card "Transistor voltage regulator"
- 1 x Experiment card "Fixed voltage regulator"






## **Switched-mode Power Supplies**

### Step-up and Step-down Converters Setting Range Load Response

Switched-mode power supplies are emerging as economical, low-loss alternatives to analogue power supplies.

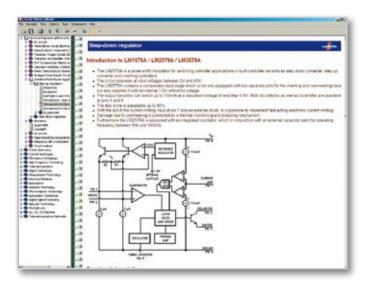
### **Training contents**

- Design and function of switched-mode power supplies
- Measurement of setting range and load response of a stepdown converter
- Analysis of a step-down converter by measurement of signal waveforms
- Measurement of setting range and load response of a step-up converter
- Analysis of a step-up converter by measurement of signal waveforms



#### Article no.: SO4204-5S, consisting of

- 1 x CD with "Electronics" courses
- 1 x Experiment card "Step-up converter" 1 x Experiment card "Step-down converter"






## **Circuit Design Using NI Multisim**

## Project Planning Component Design Circuit Simulation Circuit Testing

The design of electronic circuitry is no longer feasible without the use of modern circuit design and simulation software programs.

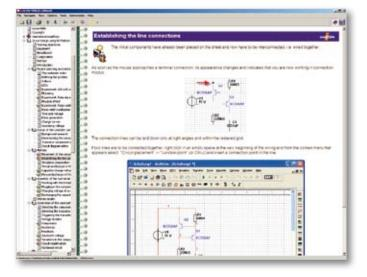
### **Training contents**

- Design of a PWM-controlled light mixer
- Weighing alternative design solutions
- Creating a circuit diagram in NI Multisim
- Simulating circuit operation in NI Multisim
- Assembly of simulated circuit on the breadboard
- Breadboard circuit measurement and testing
- Comparison of simulated and real circuit
- Circuit evaluation and optimisation



#### Article no.: SO4204-5U, consisting of

- 1 x CD with "Circuit design with NI Multisim" course
- 1 x Breadboard and set of cables
- 2 x Sets of wired components to assemble circuit
- 1 x NI Multisim Education Edition, single workstation license





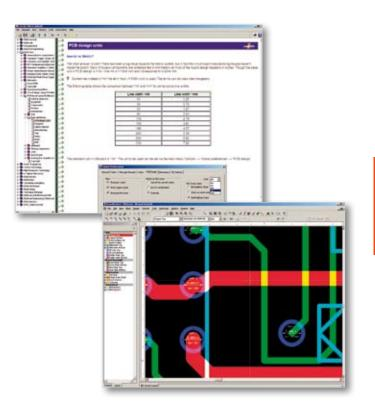
## **PCB Layout with NI Ultiboard**

### Layout Creation Design Rules Optimization

Increasing miniaturization has made layout programs indispensable for design and routing on printed circuit boards. Nevertheless, a great deal of experience and know-how is required of the person creating the layout.

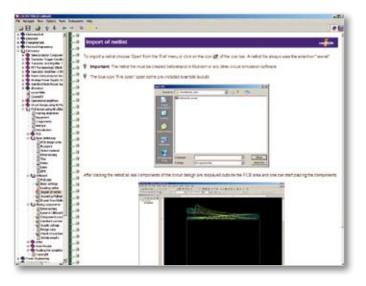
### **Training contents**

- Fundamental procedures of layout creation
- Dimensions and definitions used in the manufacture of printed circuit boards
- Specification of design rules
- Introduction to the Ultiboard program using a sample circuit
- Routing for the circuit created as part of the course titled "Circuit design with NI Multisim"
- Optimization of routing
- Preparation of Gerber data for manufacturing printed circuit boards



#### Article no.: SO4204-5V, consisting of

- 1 x CD with "PCB design with an NI Ultiboard" course
- 1 x NI Ultiboard single workstation license
- 1 x NI Multisim file implementing the circuit designed in the course SO4204-5U for application on the Ultiboard





## **Communication Technology**

Fundamentals Cables Modulation Methods Multiplexing Technology Transmitters and Receivers Networks Antennae and High-frequency Technology



#### UniTrain-I system

- Comprehensive portable laboratory
- Multimedia courses
- High-tech measurement and control interface
- Theory and practice in conjunction



### UniTrain-I interface with USB interface

- Oscilloscope with 2 analogue differential inputs
- Sampling rate 40 Msamples/s
- 9 measuring ranges
- 100 mV 50 V
- 22 time ranges 1 µs 10 s
- 16 digital inputs/outputsFunction generator for frequencies up to 1 MHz
- 8 relays for fault simulation




### UniTrain-I experimenter

- Accommodates experiment cards
- Experiment voltage supply ± 15 V, 400 mA
- Experiment voltage supply 5 V, 1 A
- Variable DC or three-phase source 0 ... 20 V, 1 A
- IrDa interface for multimeter
- Additional serial interface for cards



#### Integrated measuring equipment and power supplies

- Multimeters, ammeters, voltmeters
- Dual-channel storage oscilloscope
- Function generator and waveform generator
- Level meter
- Spectrum analyser
- Bode plotter
- ... and many other instruments



#### LabSoft training and experiment software

- Huge selection of courses
- Comprehensive theory
- Animations
- Interactive experiments with instructions
- Free navigation
- Documentation of experiment results
- Tests




# **Quadripoles and Filters**

## High-pass and Low-pass Filters Band-pass and Band-stop Filters Tuned Filters Series and Parallel Resonant Circuits

Filter circuits are used in a wide-range of applications in communications technology for suppressing or excluding unwanted frequencies from a signal. The most effective way to describe their performance is by means of the two quadripole parameters, the transfer function and the phase response.

### **Training contents**

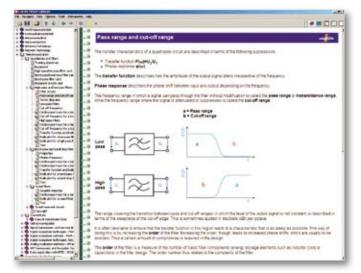
- Transfer function, phase response and cut-off frequencies for filters
- Representing a transfer function in the complex plane
- Determining the transfer function, phase response and cut-off frequencies for high-pass and low-pass filters by means of a Bode plot
- Determining the transfer function, band width and median frequency for a tuned filter by means of a Bode plot
- Resonant circuits: determining the transfer function, band width, quality and resonant frequency
- Analysis of resonant circuits using a Bode plot
- Investigation of a parallel resonant circuit with varicap tuning



#### Article no.: SO4204-9A, consisting of

- 1 x CD with "Quadripoles and filters" course
- 1 x Experiment card "High-pass and low-pass filters"
- 1 x Experiment card "Band-pass and band-stop filters"
- 1 x Experiment card "Tuned filters"
- 1 x Experiment card "Resonant circuits"





## **Coaxial Cables**

## Cable Characteristics Characteristic Impedance Matching Reflections

The vast majority of signals and data are transmitted via fixed media such as cables. In spite of the relative simplicity in terms of technical hardware, difficulties still crop up in practical situations, due to poor choice of conducting material or poor matching, for example.

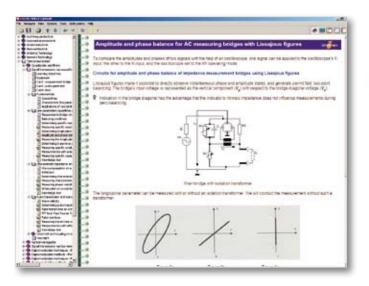
### **Training contents**

- Resistance per unit length, capacitance per unit length, inductance per unit length and characteristic wave impedance of a coaxial cable
- Experiments to determine the following:
  - Resistance per unit length using a Wheatstone bridge
  - Capacitance per unit length using a Wien bridge
  - Inductance per unit length using a Maxwell bridge
  - Characteristic wave impedance for a coaxial cable
- Investigation of reflections in a coaxial line due to termination
- Correct termination of a coaxial line to eliminate reflections



#### Article no.: SO4204-9D, consisting of

- 1 x with "Coaxial cable" course
- 1 x Experiment card "Measurement bridges"
- 1 x Experiment card "Pulse generator"
- 1 x Experiment module with 60 m of coaxial cable
- 1 x Set of plugs for coaxial cable
- 7 x Pluggable impedances






## **Fibre Optics**

### **Optical Cabling Optical Fibres** Attenuation

An ever-increasing flow of information calls for constantly improving transmission rates and is leading to increasing adoption of optical fibre transmission lines in industry and in communications networks.

#### **Training contents**

- Principles of optical communication
- Components used for optical communication
- Advantages and disadvantages of optical communication lines
- Characteristic and frequency response of infra-red transmitting diodes
- Modulation methods for analogue and TTL signals
- Effects of various wavelengths on the transmission response
- Configuration of an optical fibre
- Influence of receiver diodes on signal recovery
- Band width of an optical fibre line
- Effect of input capacity on band width and wavelength on attenuation
- Comparison of properties between step-index and gradedindex fibres



#### Article no.: SO4204-9E, consisting of

- 1 x CD with "Optical waveguides" course
- 1 x Experiment card "Optical fibre transmitter" 1 x Experiment card "Optical fibre receiver"
- 1 x Optical fibre kit with plastic and glass fibre cables and plugs
- 1 x Optical gauge
- 1 x Set of pincers for work with optical fibres





## **Four-wire Lines**

## Line Constants Near-end and Far-end Crosstalk Adaptation

Classical two-wire and four-wire lines are still most commonly used for connecting and wiring telecommunications networks. Whether analogue or digital connections are involved, the "last mile" connecting a subscriber to a communications network normally consists of a four-wire cable.

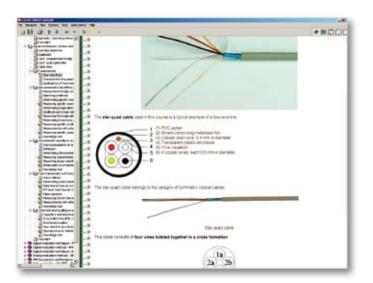
### **Training contents**

- Using a measurement bridge to determine the constants of a 4-wire transmission line
- Measuring the trunk lines' resistances and inductances
- The meaning of crosstalk
- Measuring the trunk lines' capacitances
- Measuring near-end and far-end crosstalk on a line
- Measuring characteristic impedance and propagation constant
- Measuring pulse transit time on wire pairs and single wires
- Measuring characteristic impedance in the audio / ISDN / ADSL frequency ranges



#### Article no.: SO4204-9F, consisting of

- 1 x CD with "Four-wire lines" course
- 1 x Experiment card "Measurement bridges"
- 1 x Experiment card "Pulse generator"
- 1 x Cable drum with 2 four-wire lines (100 m and 5 m long) including accessories





## **Pulse Modulation Methods**

## Time Multiplexing PAM/PCM/Delta Modulation AMI, HDB3

Transmission of digital instead of analogue data via communication channels proves advantageous in a number of ways. In addition to higher quality and interference immunity, multiplexing of multiple channels has also been a decisive criterion contributing toward the rapid rise of this technology in communication and signals engineering.

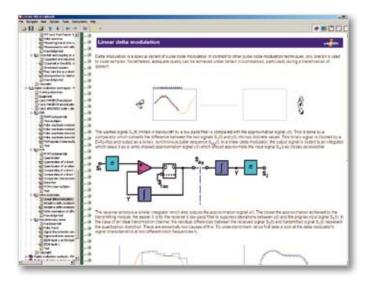
### **Training contents**

- Function of PAM/PCM/delta modulation, PAM/PCM/Delta demodulation and time-multiplexing methods
- Shannon sampling theory
- Signal measurement with PAM/PCM/Delta modulated signals
- Optimum filtering, anti-aliasing
- Quantisation of analogue signals and determination of quantisation interval
- Companding methods using A-Law and μ-Law principle and recording of a transfer characteristic
- Line codes: signal measurement for line-coded signals, AMI, HDB3 and modified AMI
- Clock recovery, phase jitter
- ISDN layer 1: investigation of a data frame and the position and function of its bits



#### Article no.: SO4204-9J, consisting of

- 1 x CD with "PAM/PCM/delta modulation" course
- 1 x Experiment card "PAM/PCM/delta transmitter"
- 1 x Experiment card "AMI/HDB3 coder/decoder"
- 1 x Experiment card "PAM/PCM/delta receiver"






## **Pulse Modulation Method PTM**

### Pulse-width Modulation Pulse-phase Modulation

Besides pulse-code modulation, pulse-time modulation also plays a significant role in transmission technology.

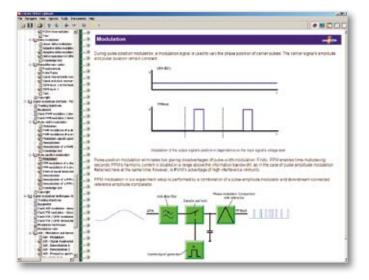
### **Training contents**

- Principles of PWM modulation and demodulation
- Recording a signal at the output of a PWM modulator
- Investigation of the output signal of a PWM demodulator, effects of band width on the input signal
- Advantages and disadvantages of PWM
- Introduction to the principle of PPM modulation and demodulation
- Recording the output signal of a PPM modulator
- Measurement of signals inside a demodulator
- Advantages and disadvantages of PWM



#### Article no.: SO4204-9K, consisting of

- 1 x CD with "Pulse-time modulation" course
- 1 x Experiment card "PWM modulator/demodulator"
- 1 x Experiment card "PPM modulator/demodulator"






# Modem Methods ASK, FSK, PSK

### Amplitude Shift Keying Frequency Shift Keying Phase Shift Keying

If analogue channels are used to transmit digital data, the sinusoidal carrier's parameters are usually shift keyed. This transmission technique is used not only for cable modems and fax machines on a widespread basis, but also as part of modern wireless radio applications.

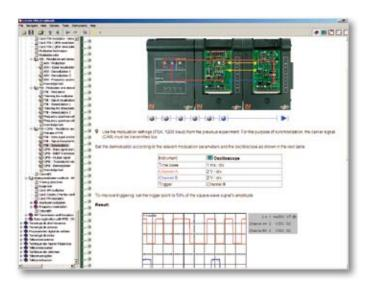
### **Training contents**

- Principle of ASK/FSK modulation for transmitting digital signals over analogue lines
- Spectrum of an ASK modulated signal
- Link between data rate and required band width
- Investigation measuring the spectrum of an FSK modulated signal
- Demodulation of FSK signals using a PLL loop
- Principle of PSK (DPSK) modulation, generating a 2 PSK signal at various baud rates
- Principle of QPSK and DQPSK modulation
- Generation of dibits and the relationship between data rate and baud rate
- Signal measurement at the output of modulators and demodulators (ASK, FSK, (Q)PSK)



### Article no.: SO4204-9L, consisting of

- 1 x CD with "ASK/FSK/PSK modem methods" course
- 1 x Experiment card "ASK modulator/demodulator"
- 1 x Experiment card "FSK modulator/demodulator"
- 1 x Experiment card "(Q)PSK modulator"
- 1 x Experiment card "Q)PSK demodulator"






## **AM/FM Modulation/Demodulation**

## Amplitude Modulation Double Sideband Modulation (DSB) Single Sideband Modulation (SSB) **Frequency Modulation**

AM and FM modulation are still by far the most common types of modulation for radio transmission of audio signals due to their continued use by radio broadcasters.

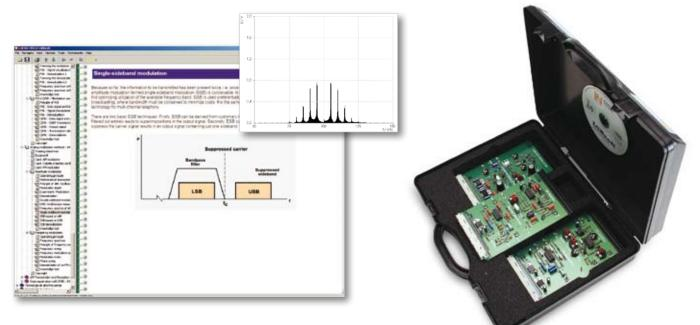
### **Training contents**

- Illustration of the principle of amplitude modulation
- Recording of a modulation trapezium for varying degrees of modulation
- Demodulation of a signals diode detector
- Single sideband (SSB) and double sideband (DSB) modulation
- Signal recovery using an integrated dual push-pull (SSB) mixer
- Illustration of the principle of frequency modulation and demodulation
- Momentary frequency, frequency deviation and modulation index of a modulated signal
- Effect of AF amplitude and frequency
- Recovery of modulated signal with a phase demodulator



#### Article no.: SO4204-9M, consisting of

- 1 x CD with "Amplitude/frequency modulation" course
- 1 x Experiment card "AM modulator/demodulator" 1 x Experiment card "FM modulator/demodulator"
- 1 x Experiment card "Hartley/Colpitts oscillators"




## **AM Transmission and Receiving**

### Oscillators Transmitters and Degree of Modulation Superhet Receivers

Radio transmitters and receivers continue to play a leading role in communications technology, whether as part of conventional broadcasting systems or modern, mobile data communication networks.

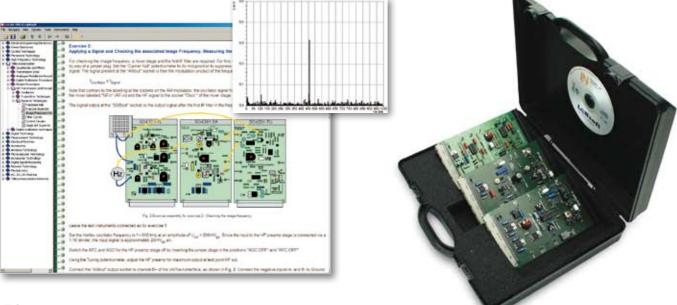
### **Training contents**

- Design and function of high-frequency oscillators: Hartley and Colpitts oscillators
- Investigation of oscillation conditions (self-excitation)
- Design of an AM transmitter and receiver
- Tuned receivers and superhet receivers
- Automatic gain control (AGC) and automatic frequency control (AFC)
- Investigation of a phase discriminator
- Signal-to-image ratio (far-off selectivity) and adjacent-channel selectivity
- Determination of image frequency for superhet receivers
- Investigation of filter curves of high-frequency input stages and IF amplifiers
- Design of an AM medium-wave single-stage superhet receiver with full-range tuning



Supplementary to SO4204-9M: Article no.: SO4204-9N, consisting of

- 1 x CD with "AM transmission and receiving technology" course
- 1 x Experiment card "AM modulator/demodulator"
- 1 x Experiment card "AM input stage"
- 1 x Experiment card "IF amplifier"



## **Data Acquisition Using RFID**

### RFID Standards Transponders Data Transmission

Though still a relatively young technology, RFID permitting contactless detection of objects has found a number of applications in everyday life. RFID systems are used, for instance, for access control, electronic article surveillance at department stores, and monitoring flows of goods in the logistics sector.

### **Training contents**

- Design and function of RFID systems
- Characteristics and ranges of various RFID systems
- Various transponder designs
- Techniques of energy transfer and data transmission
- Analysis of data coding and transmission
- Measurement-aided investigation of RFID messages in accordance with ISO15693
- Writing and reading transponder data
- RFID protocol analysis: Standard commands, flags and anticollision procedures



### Article no.: SO4204-9S, consisting of

- 1 x CD with "Data acquisition with RFID" course
- 1 x Experiment card "RFID reader"
- 1 x Experiment card "RFID antenna"
- 1 x Experiment card "Measurement transponder"
- 1 x "Transponder" set





## **Network Technology TCP/IP**

## Ethernet Network Structures Protocols Addressing

The success of the internet has given the transmission protocols associated with it a vital importance in modern network technology. Computer networks everywhere would be useless without them.

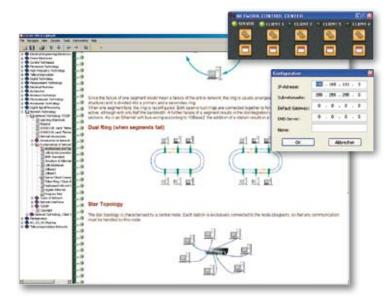
### **Training contents**

- Network standards and differences between LAN, MAN, WAN and GAN configurations, OSI layer model
- Network interfaces and their role
- Network structures: Ethernet, token ring, token bus
- Design and components of an Ethernet network
- Principle of addressing (MAC address) in a local network
- Design and testing of computer networks with client-server or peer-to-peer structures
- Introduction to the internet family of protocols TCP/IP
- Addressing in IP, changing the network address of a computer
- Establishment of a sub-net using a sub-net mask
- Capability for integration of multiple courses or incorporation in an existing LAN



#### Article no.: SO4204-9Q, consisting of

- 1 x CD with "TCP/IP networks" course
- 1 x Experiment card "Network Client"
- 1 x Experiment card "Network Server"
- 1 x Network "Switch"
- 2 x Cat5 connector cables "Standard"
- 1 x Cat5 connector cable "Cross over"





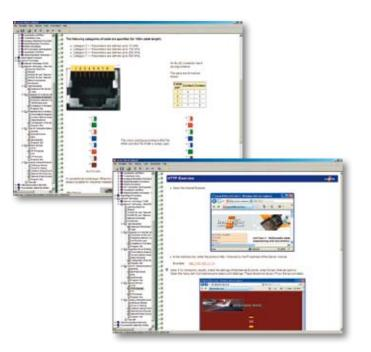
# **Network Technology Client Integration**

### Network Connections Configuration **Network Services**

Virtually all computers are connected to a network of some kind nowadays. Connecting up a new computer therefore always involves its integration into a network and the configuration of ports and services.

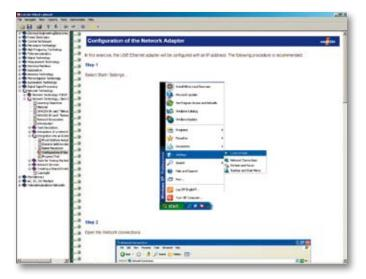
### **Training contents**

- Integration of a network adaptor into a PC
- Cables and cable connections
- Layer 1 and Manchester encoding
- Configuration of a network adapter (hardware) in the Windows XP operating system
- Configuration of a network port and the corresponding drivers
- Integration into an existing network
- Use of tools to check functionality
- DHCP
- Name resolution in Windows networks (host file, Imhost file, WINS)
- Using services (http, ftp)
- Creating shares



Supplementary to SO4204-9Q: Article no.: SO4204-9R, consisting of

- 1 x CD with "Client Integration" course
- 1 x USB 2.0 Ethernet adapter
- 1 x Cat5 connector cable





# **Fundamentals of Antenna Technology**


## Radio Transmission Wavelengths Polarisation Polar Diagrams

The modern world would be inconceivable without radio transmission and that means antennae. Broadcast radio, mobile telephony, satellite navigation and radar are just a few of the examples of these technlogies.

### **Training contents**

- Antenna designs and examples.
- Physics of antennae for broadcast and reception
- Impedance and matching of antennae
- Symmetry (Balun)
- Broadcast characteristics for near-field and far-field regions
- The formation of a polar diagram
- Measurement of polar diagrams of various types of antenna
- Investigation
  - Monopole and dipole antennae
  - Yagi antennae
  - Helical antennae
  - Patch and microstrip antennae

In order to enable work to be undertaken simultaneously at multiple places in a room, three different frequency variants ranging from 8.5 GHz to 9.5 GHz are available.



#### Article no.: SO4204-9W, consisting of

- 1 x CD with "Basics of antenna technology" course
- 1 x X-band LNC (receiver)
- 1 x X-band antenna interface (selective)
- 1 x X-band DRO (transmitter)
- 1 x Stepper-motor controlled turntable
- 1 x Monopole
- 1 x Half-wave dipole
- 1 x Full-wave dipole
- 1 x Folded dipole
- 2 x Yagi antennae (3 elements, 6 elements)
- 2 x Helical antennae (right, left)
- 3 x Patch antennae (linear, right, left) 1 x Microstrip antenna
- 1 x Set of installation tools and leads





# **Complex Antenna Systems**

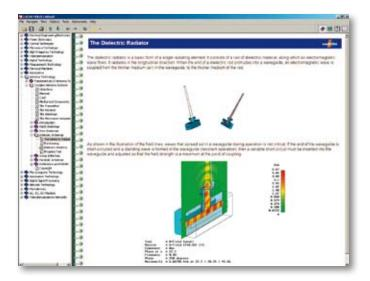
Patch Antennae Horn Antennae Slot Antennae Microstrip Antennae Parabolic Antennae



Antennae are needed for the transmission and reception of radio signals. Every application has its own antennae matched to the relevant frequency ranges, the signals to be transmitted and the security of the transmission.

### **Training contents**

- Investigation of the function of various antennae
- Formation of a polar diagram
- Measuring polar diagrams for various antennae
- Far-field conditions
- Parabolic reflectors
- Primary radiators
- Array antennae
- Phase relationships for antenna arrays
- Reflections in radio transmission links
- Secondary radiation
- Passive radar transponders, Lüneberg lenses





Supplementary to SO4204-9W: Article no.: SO4204-9X, consisting of

- 1 x CD with "Complex antenna systems" course
- 1 x Experiment card "X-band antenna interface (broadband)"
- 1 x Microstrip antenna
- 1 x Slot antenna
- 1 x Dielectric antenna
- 1 x Configurable parabolic antenna
- 3 x Horn antennae (10, 15, 20 dB)
- 1 x Reflection disc
- 1 x Lüneberg lens
- 1 x Terminating resistor
- 1 x Wave-guide/coaxial adapter
- 1 x E-H positioner
- 1 x E-Band
- 1 x RB100 adapter
- 1 x Set of installation aids
- 1 x Aluminium carry case

# **Introduction to Microwave Technology**

### Waveguides Line Quantities Reflections

Microwaves have become very important for transmission of signals in radar technology, satellite communications and even mobile telephony. The microwaves themselves are often guided to and from transmitting and receiving antennae by means of so-called waveguides.

### **Training contents**

- Theory of waveguides and line quantities
- Recording of current and voltage characteristics
- Slotted waveguides
- Reflection, standing wave ratios and matching
- Waveguide dimensions and operating frequencies
- Propagation of waves in waveguides
- Short circuit at one end of the waveguide, wavelengths
- Measuring the influence of dielectrics

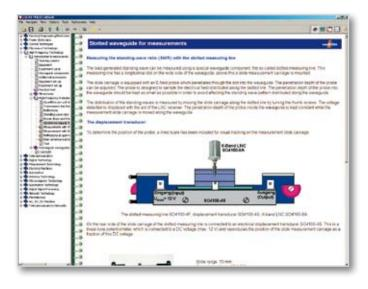




### Article no.: SO4204-9U, consisting of

1 x CD with "Introduction to microwave technology" course 1 x Experiment card "X-band measurement interface + LNC"

- 1 x Gunn oscillator
- 1 x Slotted line with displacement and measuring sensors
- 1 x Isolator
- 4 x Various waveguide terminators
- 3 x Dielectrics
- 1 x Set of installation aids, measuring leads and adapters
- 1 x Aluminium carry case





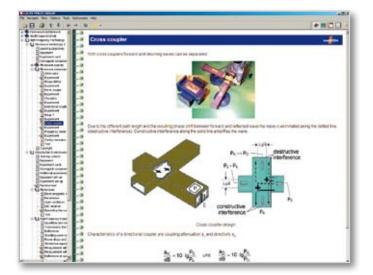
## **Waveguide Components**

### Generators Couplers Circulators

In order to construct complex microwave circuitry for waveguides, some specialised components are required such as couplers, circulators and branching ports. These enable the necessary functionality to be implemented.

### **Training contents**

- Ultra-high frequency generators: Gunn oscillator, klystron, magnetron
- Characteristics of directional and cross-coupled couplers
- Reflection and attenuation response
- Differentiation of signals using circulators
- Attenuation circuits
- Impedance matching in waveguide systems
- Line branches (ports)





Supplement to SO4204-9U Article no.: SO4204-9V, consisting of:

- 1 x CD with "Microwave components" course
- 2 x Horn antennae
- 1 x Parallel detector
- 1 x Directional and cross-coupler
- 1 x E-plane and H-plane bends
- 1 x Movable short
- 1 x Waveguide rotary coupling
- 1 x Ferrite circulator
- 1 x Set of adapters and terminators
- 1 x Set of installation aids

# **Microstrip Technology**

## Technology Filter Circuits MMIC

Manufacturing of high-frequency circuits based on semiconductors has only been made possible by microstrip technology. These planar waveguides have become established in a variety of applications over the last two decades.

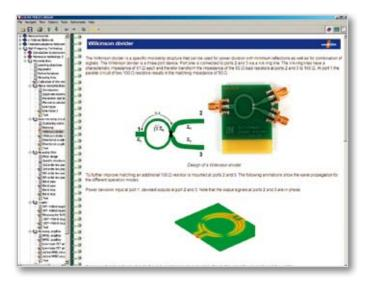
### **Training contents**

- Design of microstrip lines
- Line theory and wave propagation
- Determining the transmission characteristic: frequency response measurement from 1 up to 2 GHz
- Characterisation by means of scattering parameters
- Design and function of couplers and dividers
- Measurement-based analysis of a Wilkinson divider and hybrid couplers
- Design and function of microstrip line filters
- Analysis of filters and amplifiers
- Amplifiers used in MMIC technology




#### Article no.: SO4204-9Y, consisting of

- 1 x CD with "Microstrip lines" course
- 1 x Experiment card "Network analyser"
- 1 x Set of microstrip components
- 2 x SMA cables
- 1 x SMA connector and terminator







# **Digital Signal Processing**

## System Components LTI Systems FIR and IIR Filters Digital Signal Generation

Due to ever more powerful and faster microprocessors the digital processing of audio and video signals has taken on paramount importance. Many applications involve methods of data reduction, filtering, signal generation as well as manipulation.

### **Training contents**

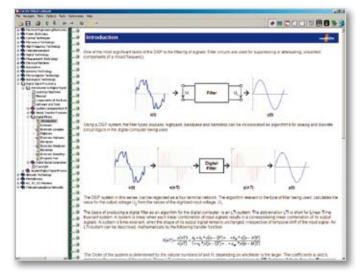
- Design and operation of a DSP system
- Discrete transfer function
- Digital amplifier and digital voltage divider
- LTI systems
- Experiment-based investigation of digital filters
- FIR and IIR filters
- Signal generation with the aid of DSP
- Experiment-based investigation of periodic signals
- Influence of computing algorithms on signal shape





### Article no.: SO4204-6P, consisting of

- 1 x CD with "Introduction to digital signal processing" course
- 1 x MCLS work platform
- 1 x DSP module with 32-bit ARM processor
- 1 x Software tool for DSP module
- 1 x Keypad module
- 1 x Serial interface



## Fourier Transformation Signal Synthesis Filter Computation Sound Effects

Due to digital signal processing it is now possible to use simple computational algorithms to determine the characteristics of filters and sound or visual effects accurately and precisely. Suitable software tools permit cost-efficient and flexible circuit development.

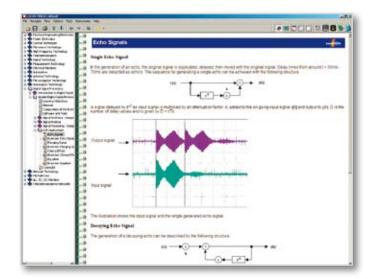
### **Training contents**

- Synthesis of periodic signals using DSP systems
- Fourier transformation (DFT and FFT)
- Recursive and non-recursive LTI systems
- Methods on the design of digital filters
- Filter design with various characteristics: Butterworth, Tschebyscheff, Cauer
- Filter design: FIR and IIR filters
- Manual and software-assisted design
- Programming sound effects
- Digital equalizer

#### Supplement to SO4204-6P Article no.: SO4204-6Q, consisting of

- 1 x CD with "Applied digital signal processing" course
- 1 x Stereo cinch cable
- 1 x Stereo headphones





# **Telecommunication Networks**

## Network Structures Addressing Signalling Network Management

We cannot even begin to imagine life without globe spanning telecommunications networks. This course provides an overview of the basic facts of modern telecommunications networks.

### **Training contents**

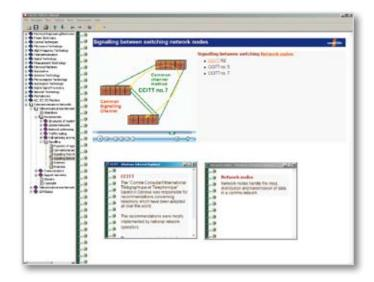
- Structures of Telco networks
- Access networks
- Network addressing
- Traffic routing
- Charge metering and registration
- Signalling
- Transmission networks
- Plesiochronous Digital Hierarchy (PDH)
- Synchronous Digital Hierarchy (SDH)
- Supporting networks
- C7 signalling network
- Intelligent network (IN)
- TMN network management

### **Special features**

- Voice output
- Languages: German, English, Russian

### Article no.: SO2700-1A, consisting of

1 x CD with "Telecommunication networks 1" course





## PSTN, GSM, ISDN Broadband Networks ATM Network Convergence

Today modern networks are required to transmit voice, data and multimedia services with huge bandwidths. In future this will lead to the convergence of the various public networks (PSTN, PLMN).

### **Training contents**

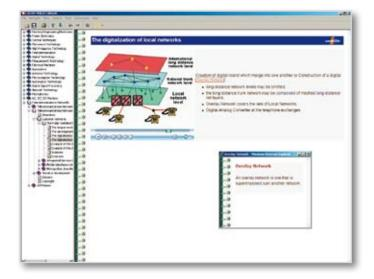
- Public Switched Telephone Network (PSTN)
- Digitalization in local exchange and long-distance trunk network
- Integrated Services Digital Network (ISDN)
- Mobile radio network (GSM)
- Metropolitan Area Network (MAN)
- The evolution of networks
- Broadband wireless access networks
- Mains power system as access network
- Full service network
- Rapid internet access via analogue telephone networks
- ATM and broadband ISDN

### **Special features**

- Voice output
- Languages: German, English, Russian

### Article no.: SO2700-1B, consisting of

1 x CD with "Telecommunication networks 2" course





## ISDN

## Services Basic Access Signalling Terminal Equipment Connection

With the launch of ISDN it was possible to transmit the widest range of services like fax, voice, data or video telephony via a single network connection.

### **Training contents**

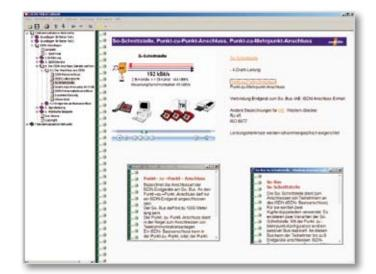
- Development up to ISDN
- ISDN services and service features
- Terminology
- Bearer services
- Teleservices
- ISDN access (equipment and configuration)
- Connection to ISDN
- Terminal equipment connected to basic access
- Signalling
- Signalling in the D-channel
- Practical examples with ISDN applications
- Telephony
- Data transmission
- Video telephony

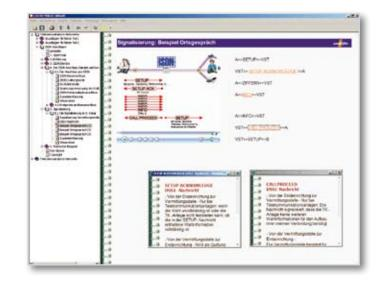
### **Special features**

- Voice output
- Language: German

Article no: SO2700-1C, consisting of

1 x CD with "ISDN" course





## **GSM Mobile Radio**

## Network Architecture Network Elements Network Protocols Call Scenarios

Mobile radio networks make mobile communication possible to virtually anywhere in the world. The most important and most widespread standard is GSM with more than 2 billion users.

### **Training contents**

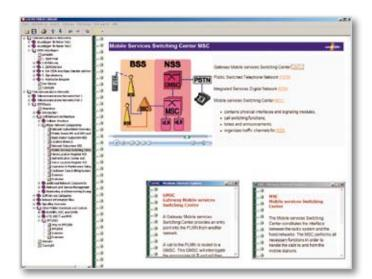
- GSM specifications
- Service features
- GSM network architecture
- Radio cells
- Master network elements (MSC, BSC, BTS)
- Additional network elements
- Number plan
- GSM service categories
- Network interfaces and their protocols
- Signalling in relation to OSI layers 1-3
- Call scenarios (traffic cases)
  - Location update
  - Authentication and encryption
  - Mobile terminated call
  - Mobile originated call
  - Handover
- Additional mobile radio standards: D-AMPS, PDC and CDMA
- W-CDMA (UMTS)

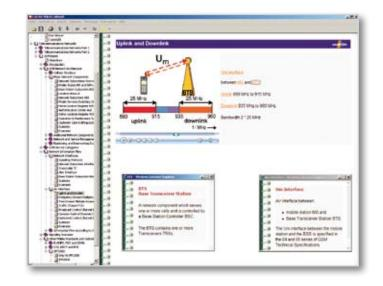
### **Special features**

- Voice output
- Languages: English, Russian

### Article no.: SO2700-1D, consisting of

1 x CD with "GSM" course





## **Control Technology**

Control Loop Elements Continuous and Discontinuous Controllers Real Controlled Systems Closed-loop Control Determination and Optimisation of Control Parameters Fuzzy Control





### UniTrain-I system

- Comprehensive portable laboratory
- Multimedia courses
- High-tech measurement and control interface
- Theory and practice in conjunction



### UniTrain-I interface with USB interface

- Oscilloscope with 2 analogue differential inputs
- Sampling rate 40 Msamples/s
- 9 measuring ranges
- 100 mV 50 V
- 22 time ranges 1 µs 10 s
- 16 digital input/outputsFunction generator for frequencies up to 1 MHz
- 8 relays for fault simulation




### UniTrain-I experimenter

- Accommodates experiment cards
- Experiment voltage supply ± 15 V, 400 mA
- Experiment voltage supply 5 V, 1 A
- Variable DC or three-phase source 0 ... 20 V, 1 A
- IrDa interface for multimeter
- Additional serial interface for cards, LabSoft training and experiment software



### Integrated measuring equipment and power supplies

- Multimeter, ammeters, voltmeters
- Dual-channel storage oscilloscope
- Function generator and waveform generator
- Step response and time diagram
- Bode plotter
- ... and many other instruments



### LabSoft training and experiment software

- Huge selection of courses
- Comprehensive theory
- Animations
- Interactive experiments with instructions
- Free navigation
- Documentation of experiment results
- Tests



## Practical Introduction to Closed-loop Control

## Temperature Control Speed Control Lighting Control Flow Control

In our automated age, control technology has taken on a major importance in modern technical systems.

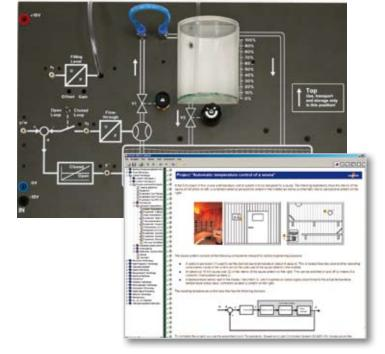
### **Training contents**

- Effective principles of open- and closed-loop control
- Design and function of continuous and discontinuous controllers
- Practical investigation of control loops with continuous controllers
- Temperature control for a sauna using a two-position controller
- Design and optimisation of a speed controller using continuous control
- Reference and disturbance variables in a lighting control loop
- Flow control using a 2-position controller and a PI-controller (requiring optional controlled system model "Filling level" SO3620-1H)



#### Article no.: SO4204-8E, consisting of

- 1 x CD with "Practical introduction to closed-loop control" course
- 1 x Experiment card "2-position/3-position controllers"
- 1 x Experiment card "PID controller"
- 1 x Experiment card "Temperature, speed and lighting control"






# Analysis of Control Loops

## **Control Loop Elements Continuous Controllers Discontinuous** Controllers **Closed-loop Control Circuits**

The "Components and control loops" course carefully illustrates the principles of automatic control technology.

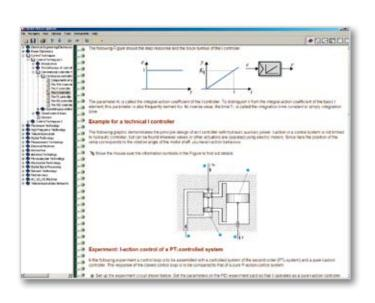
### **Training contents**

- Using step-response diagrams to determine response and characteristics of various control elements, e.g.:
  - P-action elements
  - I-action elements
  - 2 PT1 elements
  - Non-linearity
  - Arithmetic control elements
- Determining the appropriate controller types
- Optimisation of closed control loops
- Analysis of control loops and systems using Bode plots
- Static and dynamic response of control loop elements and closed loops



### Article no.: SO4204-8F, consisting of

- 1 x CD with "Analysis of control loops" course
- 1 x Experiment card "2-position/3-position controllers" 1 x Experiment card "PID controller"
- 1 x Experiment card "Controlled system emulation"





# **Controller Design & Optimisation**

## Real Controlled Systems Optimisation Guidelines Control Optimisation Stability Analysis

This set supplements the course "Analysis of control loops" with genuine controlled systems that illustrate more advanced aspects of automatic control technology.

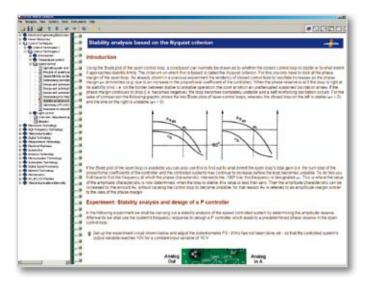
### **Training contents**

- Determining key parameters of a genuine controlled system:
  - Temperature control
  - Speed control
  - Lighting control
- Observation of systems using continuous and discontinuous controllers in a closed control loop
- Investigation of reference and disturbance response
- Design and optimisation in time and frequency domains
- Assessment of control quality and stability analysis in the frequency domain by obtaining a Bode plot or locus diagram



#### Supplement to SO4204-8F Article no.: SO4204-8G, consisting of

- 1 x CD with "Controller Design & Optimisation" course
- 1 x Experiment card "Temperature, speed and light control systems"





## **Numeric and Fuzzy Control**

## Digital Control Software Simulation Integration into Real Control Structures

In order to control complex systems with multiple and non-linear variables, fuzzy controllers are used. Such fuzzy systems can also be integrated into the UniTrain-I system with the aid of a supplementary package.

### **Training contents**

- Analysis, synthesis and simulation of conventional control systems
- Implementation of fuzzy systems
- Real-time measurement using actual systems

### Article no.: SO6001-5Q, consisting of

1 x CD with "WinFACT" software



### Block-oriented simulation system

Inter Statistic		· betthese talesare	1.1
2.4.44	A COLORADO	Contraction of the second	19
121212	Antoine Marie	a mapping	127
	A-Darket	* Total bar finance	
Ante Law	Purpose and the loss	<ul> <li>P11 ANI</li> </ul>	and the
1.1.1.1.1.1.1.1	The second second	a stational	-
1.041.0	And and a second second	8 FT1-844	
673.05	tomotion:	e oblige	_
10000000		<ul> <li>Adaption 15-Hogins</li> </ul>	L
	In case of the local division of the local d	<ul> <li>IBuf 1u1</li> </ul>	H.
	Case of Longian	C CONTRACTOR	R.,
		1 104	10
		involution involution	111
1.000	10.1	The second	
1000		The filed through a file	
100	1	and an	
1.10	-	TONE MINERAL	1.5
100	6	n. Der Kagnig Fyllige	4.1
1000			

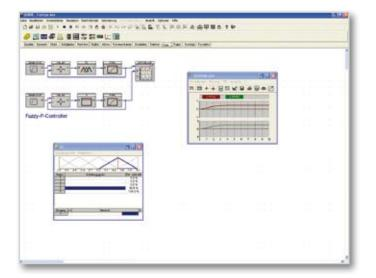
## Extensive library for assembling control structures

- Signal generators
- Linear and non-linear transfer elements
- Time-discrete systems, digital technology
- Virtual instruments

### **Combination of sub-systems** into reusable modules

1051	10		曲	0-1		İ
	8	Fre	-	-	10	
1	1	k	A			

**Graphics module** for displaying measured data







Real-time measurement using actual hardware

Design of fuzzy systems

## Instrumentation

Voltage	Temperature
Current	Pressure
Power	Force
Resistance	Torque
Inductance	Displacement
Capacitance	Angle
Power factor	Speed
Work	
Frequency	

/



### UniTrain-I system

- Comprehensive portable laboratory
- Multimedia courses

P

- High-tech measurement and control interface
- Theory and practice in conjunction



### UniTrain-I interface with USB interface

- Oscilloscope with 2 analogue differential inputs
- Sampling rate 40 Msamples/s
- 9 measuring ranges
- 100 mV 50 V
- 22 time ranges 1 µs 10 s
- 16 digital input/outputsFunction generator for fre-
- quencies up to 1 MHz
- 8 relays for fault simulation




### UniTrain-I experimenter

- Accommodates experiment cards
- Experiment voltage supply ± 15 V, 400 mA
- Experiment voltage supply 5 V, 1 A
- Variable DC or three-phase source 0 ... 20 V, 1 A
- IrDa interface for multimeter
- Additional serial interface for cards




### Integrated measuring equipment and power supplies

- Multimeter, ammeters, voltmeters
- Dual-channel storage oscilloscope
- Function generator and waveform generator
- Three-way AC/DC power supply
- Three-phase power supply
- ... and many other instruments



### LabSoft training and experiment software

- Huge selection of courses
- Comprehensive theory
- Animations
- Interactive experiments with instructions
- Free navigation
- Documentation of experiment results
- Tests



# **Measuring Electrical Variables**

## Current/Voltage Power Work Frequency

Electrical instrumentation is introduced by way of moving-coil and moving-iron galvanometers. These are used to measure voltage and current, to illustrate the effect of signal waveforms on results and to demonstrate how various measuring ranges can be covered simply by the addition of supplementary resistors.

### **Training contentss**

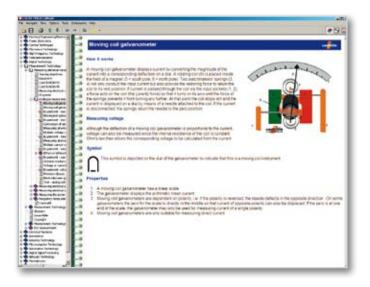
- What is involved in measuring power?
- Explanation of measuring principles using a DC circuit
- Simple experiments to illustrate differences between active, reactive and apparent power measurement
- Explanation and measurement of power factor
- Measurement of power consumption and electrical work using a Ferraris counter





#### Article no.: SO4204-8A, consisting of

- 1 x CD with "Measuring electrical variables" course
- 1 x Experiment card "Voltage and current measurement"
- 1 x Experiment card "Power,  $\cos\varphi$  and frequency measurement"





## **RLC Measurement**

### Resistance Inductance Capacitance

Bridges and impedance measuring methods have been used for many years in order to determine parameters of passive components such as resistors, capacitors and inductors.

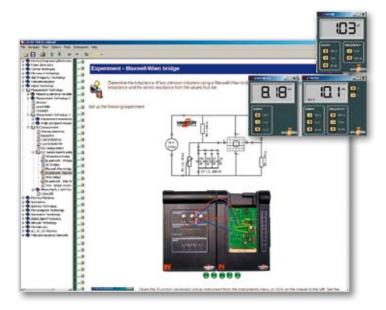
### **Training contents**

- RLC measurements using adjustable versions of the following:
  - Wheatstone bridge
  - Maxwell-Wien bridge
  - Wien bridge
- Explanation of measuring principles
- Measurement using an RLC meter
- Comparison of results



### Article no.: SO4204-8D, consisting of

- 1 x CD with "RLC Measurement" course
- 1 x Experiment card "Measuring R, L, and C with bridges"
- 1 x Experiment card "Measuring R, L, and C using
- impedance techniques"
- 3 x Measurement leads BNC-BNC






## **Measuring Non-electrical Variables**

## Temperature Pressure Force Torque

In modern industrial practice it is becoming increasingly essential to monitor, display or electronically process physical variables. This means that even non-electrical variables need to be converted into electrically meaningful variables using appropriate equipment.

### **Training contents**

- Explanation of how measuring circuitry can affect a circuit
- Characteristics of various temperature sensors: NTC, Pt 100, KTY, thermocouples
- Pressure measurement: piezo-electric, inductive and resistive pressure sensors
- Principle for measurement of force by means of strain gauges, bending bars or torsion rod
- Recording of characteristics for various sensors
- Methods for linearising non-linear characteristics
- Possible sources of error






#### Article no.: SO4204-8B, consisting of

1 x CD with "Measuring non-electrical variables: temperature, pressure, force, torque" course

- 1 x Experiment card "Temperature measurement"
- 1 x Experiment card "Pressure measurement"
- 1 x Experiment card "Force and torque measurement"
- 1 x Experiment card "Measuring amplifier"
- 1 x Set of weights
- 1 x Pressure generator and gauge



## Displacement Angle Speed

In mechatronics or drive applications in manufacturing, accurate measurement of displacement, angle and speed can be decisive in terms of dynamics, economy and quality.

### **Training contents**

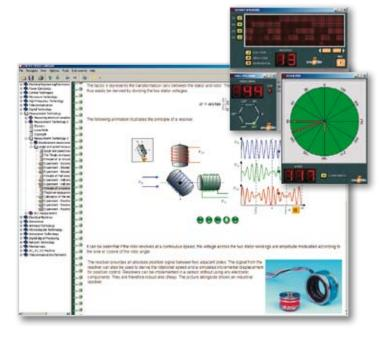
- Analogue and digital methods for measuring displacement, angle and speed
- Selection of required sensors, their operation and characteristics
- Experimental recording of characteristics
- Calibration of measuring circuits
- Experiments with inductive and capacitive sensors
- Use of optical sensors and Hall sensors for measuring position of rotating shafts
- Using incremental methods, BCD and Gray-code encoders for measuring displacement
- Investigation of a rotating shaft using a resolver



### Article no.: SO4204-8C, consisting of

- 1 x CD with "Measuring non-electrical variables: displacement, angle, speed" course
- 1 x Experiment card "Inductive displacement sensor"
- 1 x Experiment card "Capacitive displacement sensor"
- 1 x Experiment card "Angle and speed measurement" 1 x Experiment card "Resolver measuring amplifier"
- 3 x Code discs





# **Digital Technology**

Gates and Flip-flops Sequential Circuits Application Circuits Converter Circuits





### UniTrain-I system

- Comprehensive portable laboratory
- Multimedia courses
- High-tech measurement and control interface
- Theory and practice in conjunction



### UniTrain-I interface with USB interface

- Oscilloscope with 2 analogue differential inputs
- Sampling rate 40 Msamples/s
- 9 measuring ranges
- 100 mV 50 V
- 22 time ranges 1 µs 10 s
- 16 digital inputs/outputsFunction generator for frequencies up to 1 MHz
- 8 relays for fault simulation



### UniTrain-I ixperimenter

- Accommodates experiment cards
- Experiment voltage supply ± 15 V, 400 mA
- Experiment voltage supply 5 V, 1 A
- Variable DC or three-phase source 0 ... 20 V, 1 A
- IrDa interface for multimeter
- Additional serial interface for cards



### Integrated measuring equipment and power supplies

- Multimeters, ammeters, voltmeters
- Dual-channel storage oscilloscope
- Function generator and waveform generator
- 32-bit logic analyser
- Digital I/Os
- ... and many other instruments

### LabSoft training and experiment software

- Huge selection of courses
- Comprehensive theory
- Animations
- Interactive experiments with instructions
- Free navigation
- Documentation of experiment results
- Tests



# **Gates and Flip-flops**

## Boolean Algebra Logical Gates Flip-flops

Computers and other digital devices have become an indispensable aspect of day-to-day life. Digital systems are now found wherever there is a need for data to be processed, transferred or stored, such as in the areas of communication, audio/video, measurement, automation and automotive technology.

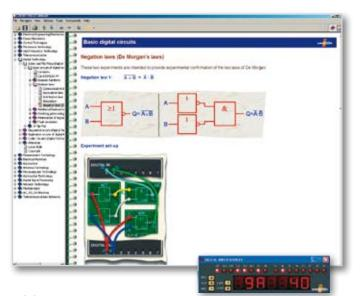
### **Training contents**

- Basic logic circuits
- Truth tables, symbols and timing diagrams
- Experimental demonstration of Boolean functions and laws
- Construction of basic logic circuits using NAND gates or NOR gates
- Minimisation of logic circuits using Karnaugh maps
- How flip-flops work
- JK flip-flops: static and dynamic input signals, single-clock mode
- Investigation of a counter circuit
- Fault simulation



#### Article no.: SO4204-6A, consisting of

- 1 x CD with "Gates and flip-flops" course
- 1 x Experiment card "Basic digital circuits"
- 1 x Experiment card "JK flip-flops"





## **Sequential Circuits**

## **Flip-flops** Counters Dividers Registers

Sequential circuits play a crucial role in computer engineering. Flip-flops and their products such as counters, registers and dividers constitute the elementary building blocks of any microprocessor.

### **Training contents**

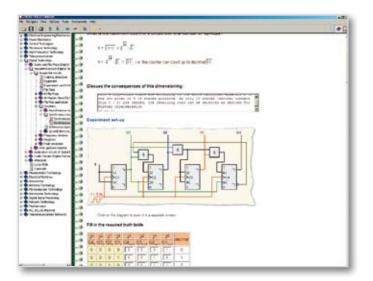
- Design and function of flip-flops and registers
- Design, construction and testing of counters and dividers
- Design, assembly and testing of shift registers with serial or parallel output
- Measurements involving synchronous and asynchronous counters
- Design an investigation of binary-coded up and down counters
- Investigation of how debounced buttons and switches work
- Fault simulation





#### Article no.: SO4204-6C, consisting of

- 1 x CD with "Sequential circuits" course
- 1 x Experiment card "Sequential circuits" 1 x Experiment card "4-bit counter"






# **Application Circuits**

### Adders Multiplexers Demultiplexers

Adders and multiplexing components are also used in computer engineering. Adders form part of a microprocessor's arithmetic logic unit (ALU) while multiplexers and demultiplexers are needed to convert parallel data flows into serial ones.

### **Training contents**

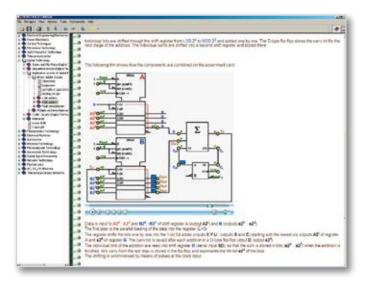
- Design and investigation of single-bit half adders and full adders
- Design and investigation of 4-bit, parallel-output full adders
- Design and investigation of 4-bit, serial-output full adder with shift register
- Design and function of multiplexers and demultiplexers
- Data and address buses
- Measurement-based investigation of multiplexer and demultiplexer circuits
- Fault simulation





### Article no.: SO4204-6E, consisting of

- 1 x CD with "Application circuits" course
- 1 x Experiment card "Adders"
- 1 x Experiment card
- "Multiplexer/demultiplexer"






## **Converter Circuits**

## A/D – D/A Conversion f/V – V/f Conversion

A/D and D/A converters act as interfaces between digital data processing devices like computers and their periphery. Used in nearly all areas of electrical engineering, these converters play a correspondingly important role in related training syllabuses.

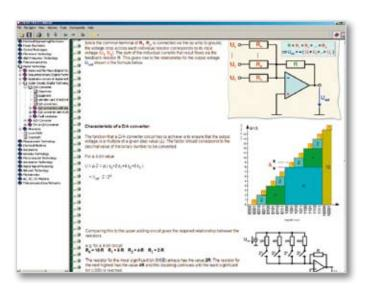
### **Training contents**

- Design and function of D/A converters (R-2R networks, weighted resistors)
- Recording of static and dynamic characteristics for D/A converters
- Investigation of an applied D/A converter circuit
- Design and function of A/D converters (counting methods, dual-slope method)
- Design and function of V/f and f/V converters
- Recording of characteristics and measurement of internal signals
- Calibration of reference voltage for V/f and f/V converters
- Fault simulation



### Article no.: SO4204-6F, consisting of

- 1 x CD with "Converter circuits" course
- 1 x Experiment card "A/D converter"
- 1 x Experiment card "D/A converter"
- 1 x Experiment card "V/f-f/V converter"





## **Microcomputer**

Fundamentals of Computer Engineering Applications and Programming





### **Experiment cards**

- Microcomputers and application circuits
- Plexiglass covers with screen printing
- Labelling of modules and addresses




### Program editor and debugger

- Debugger: Program execution and single-step mode
- Display of program events as well as memory and register contents
- Code editor with instruction list and error display



### Microcontroller

- 32-bit microcontoller
- Programming in Assembler
- Emulator for 8085 processors





### Microcomputers and application circuits

- LED display of address and data buses
- Access to address and data buses
- RS 232 interface
- Programming of traffic lights, matrix displays etc.

the second se	
11000	• • Annual and a second sec
Taxa Line .	· Increase of American and Provide State
the second se	a contract of the second
-	*
and the second sec	*
freeholds -	<ul> <li>Conception property for construct</li> </ul>
1 mm	disease distances -
Contract Services of	
Cold Cold Cold Cold	· · · · · · · · · · · · · · · · · · ·
144	
Townson and	a disertation
	······································
Concession of the	<ul> <li>Figure Figure 1</li> </ul>
1.0	A Concentration
- I	
Thatlett.	
1000	
5	· manual distance in a provide a second
and in case of the local division of the loc	a F. F. F. add
and a second	4 ***
	Ferrieri constructori entre las conf.
	a 7 terrerene
	a romanitan
	a Paperson
	T the artist
	a

### Documentation

- User documentation
- Storage of results in the training program
- Tests with automatic evaluation



# **Fundamentals of Computer Engineering**

### CPU Memory Registers Buses

Computers have become commonplace devices and most modern electronic devices make use of microprocessors and microcontrollers. But how does a microprocessor work? What are its basic modules? How is it controlled by a program?

### **Training contents**

- Architecture of a microcomputer
- Microprocessor components (ALU, registers, stack, instruction decoder, program counter)
- Design of the Intel 8085
- Memory in microcomputers
- Bus systems in a microcomputer
- Reading of data from address, control and data buses
- The CPU instruction set
- Tracing and analysis of individual programs
- Differences between linear and branched programs



### Article no.: SO4204-6H, consisting of

- 1 x CD with "Fundamentals of computer engineering" course
- 1 x Experiment card "Microcomputer"





# **Applications and Programming**

### Loops Interrupts Subroutines

Properly structured and documented programs are necessary for the efficient use of microprocessors. Machine language is an ideal environment for learning programming techniques also employed with higher-level languages. Machine language permits a direct examination of the effects of individual program steps on hardware operation.

### **Training contents**

- Understanding and writing assembler programs
- Investigation of program run times
- Programming counters and loops
- Programs for writing alpha-numeric characters to a display
- Programming subroutine calls and interrupts
- Programming and analysis of a traffic light controller
- Programs for serial data transfer
- Methods for tracing faults (debugging)



Supplement to SO4204-6H Article no.: SO4204-6J, consisting of

- 1 x CD with "Applications and programming" course
- 1 x Experiment card "Microcomputer applications"
- 1 x 40-pole flat ribbon cable





## **Automation Technology**

Industrial Sensors Electropneumatics Programmable Logic Controllers (PLC) PLC Languages Field-bus Systems





#### UniTrain-I system

- Comprehensive portable laboratory
- Multimedia courses
- High-tech measurement and control interface
- Theory and practice in conjunction



### UniTrain-I interface with USB interface

- Oscilloscope with 2 analogue differential inputs
- Sampling rate 40 Msamples/s
- 9 measuring ranges 100 mV - 50 V
- 22 time ranges 1 µs 10 s
- 16 digital inputs/outputs
- Function generator for frequencies up to 1 MHz
- 8 relays for fault simulation



#### UniTrain-I experimenter

- Accommodates experiment cards
- Experiment voltage supply ± 15 V, 400 mA
- Experiment voltage supply 5 V, 1 A
- Variable DC or three-phase source 0 ... 20 V, 1 A
- IrDa interface for multimeter
- Additional serial interface for cards





#### Integrated measuring equipment and power supplies

- Multimeter, ammeters, voltmeters
- Dual-channel storage oscilloscope
- Function generator and waveform generator
- PROFIBUS monitor
- PROFIBUS tester
- ... and many other instruments

#### LabSoft training and experiment software

- Huge selection of courses
- Comprehensive theory
- Animations

= 0

- Interactive experiments with instructions
- Free navigation
- Documentation of experiment results
- Tests



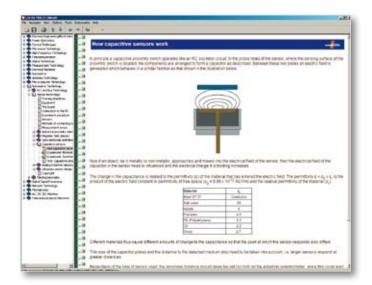
# **Sensors for Automation**

### Industrial Sensors

In order to control technical processes using programmable control systems, it is necessary to employ sensors. They convert physical measurements into electrical signals, much in the way that human senses do. This means that the topic of sensors is essential basic knowledge for any automation technician.

#### **Training contents**

- Working with capacitive and inductive proximity sensors
- Working with various sensors such as magnetic field sensors or optical sensors
- Which sensors respond to which materials?
- Determination of switching distance, hysteresis and frequency
- Computer-controlled methods for material testing



#### Article no.: SO4204-8U, consisting of

1 x CD with "Sensors for automation" course


- 1 x Experiment board "Sensors"
- 1 x Set of material samples

#### Optional: Article no.: SO4002-4A

1 x Optional analogue sensor

Article no.: SO4002-4B 1 x Optional ultrasonic sensor

Article no.: SO4203-2V Aluminium carry case for experiment board





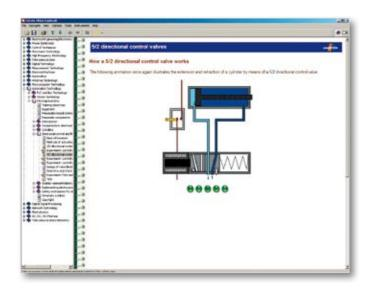
# **Pneumatics/Electropneumatics**

## Pneumatic Cylinders Distribution Valves Control Elements

In recent years, compressed air has become increasingly popular as a medium for the transfer of energy. Pneumatic systems are used frequently for conveyance, drilling, grinding, clamping, sorting, and control. This is attributable in part to the incomparable simplicity and economy of compressed-air machinery in certain areas of automation.

#### **Training contents**

- How single-action and double-action cylinders operate
- Introduction to different directional control valves
- Design and function of electropneumatic controls
- Hard-wired programmable controls
- Programmable logic controllers
- Recording displacement-time diagrams
- Time-dependent controls



#### Article no.: SO4204-8V, consisting of

- 1 x CD with "Pneumatics/Electropneumatics" course
- 1 x Experiment card "Electropneumatics"
- 3 x One-way restrictor valves
- 1 x Set of pneumatic tubes

#### Optional: Article no.: SO4203-2V Aluminium carry case for experiment board



# **Compact Automation, PLC and Bus Technology**

### Programmable Logic Controllers

Today's highly automated industrial landscape is characterised by machines that operate virtually autonomously. As a rule such systems are operated by programmable logic controls. Further advances such as decentralised control systems used in conjunction with field-bus systems are continuing to gain importance.

#### **Training contents**


- Introduction to the fundamentals and basic concepts of programmable logic control and the operation of such systems
- Introduction to the programming of a PLC unit
- Creating logical operations using storage elements up to and including more complex networks
- Programming of timers, counters and other functions
- Designing a traffic light circuit
- Conversion of non-electrical measurements into electrical signals





#### Article no.: SO4204-8N, consisting of

- 1 x CD with "PLC and bus technology" course
- 1 x Experiment card with "CPU with PROFIBUS DP master"
- 2 x Experiment cards with "PROFIBUS DP slave"
- 1 x Experiment card with "PLC application models"



## Field-bus Systems Process Field-bus (PROFIBUS)

PLC units alone are no longer seen as the central hub of an automated system. Automation solutions are now regarded as integrating sensor systems, drive technology and other actuators as well as the components used to operate and observe the process. Total integration of all the various systems is now possible using standardised field-bus systems, for example.

#### **Training contents**

- Operation of a decentralised peripheral system using a network comprising PROFIBUS DP master and slaves
- Programming and commissioning of a field-bus system using special software tools, such as PROFIBUS Monitor and PROFIBUS Tester
- Introduction to data transfer structures and protocols
- Data transfer and fault analysis



8 3 7 3 6	0.0.0.0.0.0.0.0.0.0.0.0.0.0.0.0.0.0.0.0.	0 3
As fourier	· · · · · · · · · · · · · · · · · · ·	
	Test	
-	The AT FORM A 1 model (Theorem The Attents	
	AT AN EAST, F r monty ("Presentations emitted and builder)	
-	at at 1981.2 a north of the second restored and the log "	
	"We de feel a v main ("Metradic velor to lennt depriv	
r	NE af 400.5 s toning "Thirteactor value to serve tape"	
	ar as afters 1 areas inclusion ranks	
4	Fing 1 T hills (1 monthlang than ").	
1	and a star of the latest stars to	
1	Me y ma /* Fing rains man *	
	The second	
rate Balantines	and a state of the	
ini-		
LININ/	and had	
3.00		
stan -	jim rinks in this	
6.m	1+044(1)(0)(0)(0)(0)	
-		
	Wingtown im Miles	
		1000
	17 Julies cape 1	AT. 1 K
	running 77 22	
	PUBLIC TALL AND A THE TALL PUBLIC AND A THE TALL	
	17 11 °	
-	1 T 100	
-	and an and an and an an an and an	
	The second	
	There is a first a first a	
the second se	and a second sec	
	and at the set of the	
allow Books	10 of ad ad a	
100	AND	
10	17 America angle 71	
A		
C	1108 400.0	
4		
-	the second	
		21
	Last Through	
	D Beets, heatings	

# **Mechatronics**

Conveyor Belts	Handling	
Sorting	Storage	
Assembly	Routing	
Processing	Buffering	
Testing	Production Line	





#### UniTrain-I system

- Complete, portable laboratory
- Multimedia courses
- High-tech measurement and control interface
- Theory and practice in conjunction



#### UniTrain-I interface with USB

- Oscilloscope with 2 analogue differential inputs
- Sampling rate 40 Msample/s
- 9 measurement ranges, 100 mV - 50 V
- 22 time ranges, 1 µs-10 s
- 16 digital inputs and outputs
- Function generator for frequencies up to 1 MHz
- 8 relays for fault simulation



### Experiment card: CPU with PROFIBUS-DP master

- 8 digital inputs
- 8 digital outputs
- 8 analogue inputs
- 4 analogue outputs
- PROFIBUS interface



### Work and programming environment

- PLC
- Digital IO display
- PROFIBUS Monitor
- PROFIBUS Tester

#### LabSoft training and experiment software

- Huge selection of courses
- Comprehensive theory
- Animation
- Interactive experiments with instruction guide
- Flexible navigation
- Documentation of experiment results
- Tests

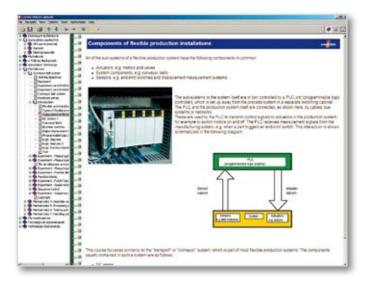


# **IMS® Transfer Systems**

### Transfer System with DC Drive

#### **Training contents**


- Generating controlled movements on one axis
- Incremental positioning of a workpiece carrier
- Interlocking of forward and reverse mode
- Programming a monitor for slippage or halting of the belt
- Handling different safety circuits and interlocks
- Understanding the function and operation of sensors
- Connecting the PROFIBUS DP field-bus system and putting it into operation



### Transfer System with Three-phase Drive

#### **Training contents**

- Assembly, adjustment and testing of mechanical components
- Controlling the speed and direction of a frequency converter's drive
- Movement in inching mode
- Automatic transport of a workpiece carrier with holding time
- Programming movements with limit switches and slip monitoring



#### Article no.: SO4204-8K, consisting of

1 x CD with "Transfer system with DC drive" course 1 x Experiment card "CPU with PROFIBUS DP master" 1 x PROFIBUS cable for connection to conveyor belt

To complete the course, conveyor belt section  $\mathsf{IMS}^{\circledast}$  1.2 is required.



#### Article no.: SO4204-8L, consisting of

- 1 x CD with "Transfer system with three-phase drive" course
- 1 x Experiment card "CPU with PROFIBUS-DP master"
- 1 x PROFIBUS cable for connecting the conveyor belt

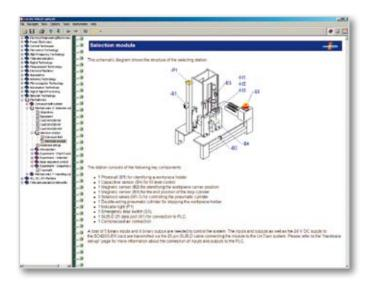
To complete the course, conveyor belt section  $\mathsf{IMS}^{\circledast}$  1.3 is required.

# **IMS® Sub-systems**

### Sorting

#### **Training contents**

- Assembly, set-up and testing of pneumatic cylinders and valves
- Familiarisation with sub-systems for top/bottom workpiece sections
- Defining sorting process sequences
- Programming production processes in manual and automatic mode



### Assembly

#### **Training contents**

- Assembly, set-up and testing of pneumatic cylinders and valves
- Familiarisation with sub-systems for top/bottom workpiece sections
- Defining assembly process sequences
- Programming production processes in manual and automatic mode





- 1 x CD with "Assembly sub-system" course
- 1 x Experiment card "CPU with PROFIBUS DP master"
- 1 x PROFIBUS cable for connection of conveyor belt and station

To complete the course, conveyor belt sections IMS $^{\circ}$  1.2 and IMS $^{\circ}$  4 "Assembly" are required.

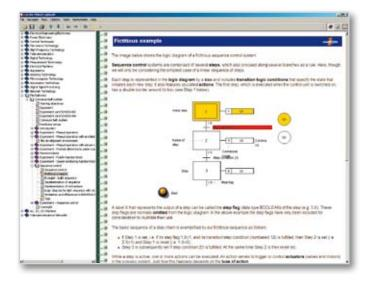
# **IMS® Sub-systems**

### Processing

#### **Training contents**

- Assembly, adjustment and testing of pneumatic cylinders and valves
- Workpiece identification
- Work step monitoring
- Defining process sequence for simple workpiece processing
- Programming the production process in manual and automatic operating modes





### Testing


#### **Training contents**

- Assembly, adjustment and testing of pneumatic cylinders and valves
- Optical, inductive, capacitive and magnetic test sensors
- Defining the process sequence for simple workpiece testing
- Programming a test sequence in manual and automatic operating modes

#### Article no.: SO4204-8P, consisting of

- 1 x CD with "Processing sub-system" course
- 1 x Experiment card "CPU with PROFIBUS DP master"
- 1 x PROFIBUS cable for connection of conveyor belt and station

To complete the course, conveyor belt sections IMS<sup>®</sup> 1.2 and IMS<sup>®</sup> 5 "Processing" are required.



#### Article no.: SO4204-8Q, consisting of

- 1 x CD with "Testing sub-system" course
- 1 x Experiment card "CPU with PROFIBUS DP master"
- 1 x PROFIBUS cable for connection of conveyor belt and station

To complete the course, the conveyor belt sections  $\mathsf{IMS}^{\circledast}$  1.2 and  $\mathsf{IMS}^{\circledast}$  5 "Testing" are required.

### Handling

#### **Training contents**

- Assembly, adjustment and testing of pneumatic cylinders and valves
- Vacuum generator, vacuum suction unit with sensor technology
- Define a process sequence for simple workpiece sorting
- Set-up and control of a pneumatic linear unit
- Programming the sorting process in manual and automatic operating modes

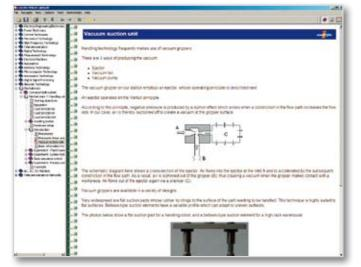


1 x CD with "Handling sub-system" course

and IMS® 7 "Handling" are required.

1 x Experiment card "CPU with PROFIBUS DP master" 1 x PROFIBUS cable for connection of conveyor belt and station

To complete the course, conveyor belt sections IMS® 1.2



### Storage

#### **Training equipment**

- Assembly, adjustment and testing of pneumatic cylinders and valves
- Defining a process sequence for a stacking system
- Positioning the storage level using incremental position resolvers
- Programming a step chain
- Programming the complete storage process in manual and automatic operating mode





#### Article no.: SO4204-8S, consisting of

- 1 x CD with "Storage sub-system" course
- 1 x Experiment card "CPU with PROFIBUS DP master"
- 1 x PROFIBUS cable for connection of conveyor and station


To complete the course, conveyor belt sections  $\mathsf{IMS}^{\circledast}$  1.2 and  $\mathsf{IMS}^{\circledast}$  8 "Storage" are required.

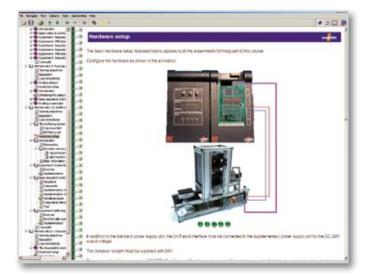
# **IMS® Sub-systems**

### Routing

#### **Training contents**

- Assembly, adjustment and testing of pneumatic cylinders, valves and sensors
- Learning about a routing unit
- Starting and controlling a linear unit
- Defining process flow
- Programming routing operations in manual and automatic mode





### Buffering


#### **Training contents**

- Assembly, adjustment and testing of pneumatic cylinders, valves and sensors
- Learning about a buffer unit
- Defining process flow
- Programming production processes in manual and automatic mode

#### Article no.: SO4204-8W, consisting of

- 1 x CD with "Routing sub-system" course
- 1 x Experiment card "CPU with PROFIBUS-DP master"
- 1 x PROFIBUS cable for connecting the conveyor belt and station

To complete the course, conveyor belt sections IMS<sup>®</sup> 1.2 and IMS<sup>®</sup> 9 "Routing" are required.



#### Article no.: SO4204-8X, consisting of

- 1 x CD with "Buffering sub-system" course
- 1 x Experiment card "CPU with PROFIBUS-DP master"
- 1 x PROFIBUS cable for connecting the conveyor belt and station

To complete the course, conveyor belt sections  $IMS^{\otimes}$  1.2 and  $IMS^{\otimes}$  10 "Buffering" are required.

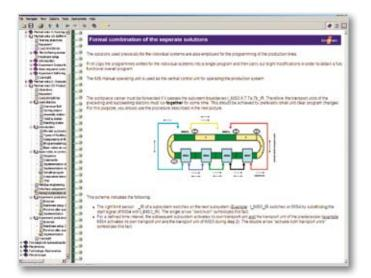



# **IMS®** Production Line

### **Production Line**

#### **Training contents**

- Assembly, adjustment and testing of pneumatic cylinders, valves and sensors
- Defining process flow
- PROFIBUS planning and operation
- Integrated connection of individual systems to form a network
- Programming production processes





1 x PROFIBUS cable for connecting the production facility

To complete this course, IMS® 23 "Production line with 3 subsystems" or IMS® 24 "Production line with 4 sub-systems" is required.

# **Automotive Technology**





#### UniTrain-I system

- Comprehensive portable laboratory
- Multimedia courses
- High-tech measurement and control interface
- Theory and practice in conjunction



### UniTrain-I interface with USB interface

- Oscilloscope with 2 analogue differential inputs
- Sampling rate 40 Msamples/s
- 9 measuring ranges 100 mV - 50 V
- 22 time ranges 1 µs 10 s
- 16 digital inputs/outputs
- Function generator for frequencies up to 1 MHz
- 8 relays for fault simulation



#### UniTrain-I experimenter

- Accommodates experiment cards
- Experiment voltage supply ± 15 V, 400 mA
- Experiment voltage supply 5 V, 1 A
- Variable DC or three-phase source 0 ... 20 V, 1 A
- IrDa interface for multimeter
- Additional serial interface for cards



#### Integrated measuring equipment and power supplies

- Multimeters, ammeters, voltmeters
- Dual-channel storage oscilloscope
- Function generator and waveform generator
- Three-way AC/DC power supply
- Three-phase power supply
- ... and many other instruments

### LabSoft training and experiment software

- Huge selection of courses
- Comprehensive theory
- Animations
- Interactive experiments with instructions
- Free navigation
- Documentation of experiment results
- Tests




# **Electrical Engineering**

## DC Technology AC Technology Components

The increasingly significant role of electrical and electronic components in motor vehicles necessitates a practical study of the principles of electrical engineering.

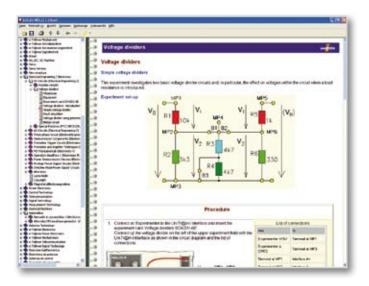
#### **Training contents**

- Basic terminology: current, voltage, resistance
- Handling voltage sources and measuring instruments
- Experimental verification of Ohm's and Kirchhoff's laws
- Measurements on series/parallel circuits and voltage dividers
- Recording characteristics of variable resistors (LDR, NTC, PTC, VDR)
- Fault simulation



#### Article no.: SO4204-7A, consisting of

- 1 x CD with "Fundamentals of automotive engineering" course
- 1 x Experiment card "Resistor circuits" 1 x Experiment card "Voltage dividers"
- 1 x Experiment card "Variable resistors"






# **Electronics and Circuit Engineering**

## Semiconductor Components Transistors and Amplifier Circuits Digital Technology

A knowledge of the properties and functions of electronic components forms the basis for understanding and analysing the role of these components and related circuitry in motor vehicles.

#### **Training contents**

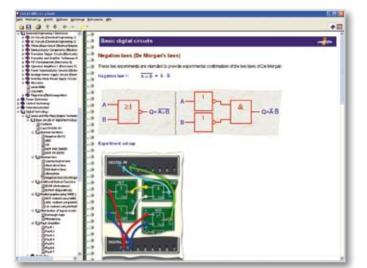
- Determining the valve and rectification capabilities of a diode
- Recording diode characteristics
- Basic transistor circuits
- Setting the operating point in a transistor circuit
- Gain of emitter-follower and collector-follower circuits
- Design of basic logic circuits
- Boolean functions and laws
- Static and dynamic switching response of JK flip-flops
- Design of a counter circuit



#### Article no.: SO4204-7B, consisting of

- 1 x CD with "Fundamentals of automotive engineering" course
- 1 x Experiment card "Diodes"
- 1 x Experiment card "Basic transistor circuits"
- 1 x Experiment card "Basic digital circuits"
- 1 x Experiment card "JK flip-flops"





# **Sensors in Motor Vehicles**

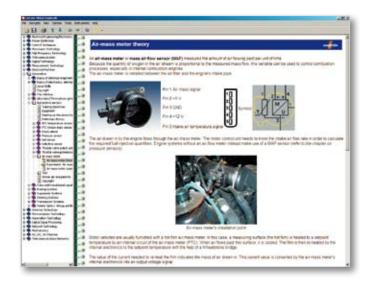
## Original Automotive Sensors Temperature and Speed Measurement Knock Sensor Air-flow Meter


In modern vehicles more and more components are being provided with electronic monitoring and control. Sensors are used to detect physical quantities and output a corresponding electrical signal that can be processed by the control units.

#### **Training contents**

- Physical principles used in sensors: induction, Hall effect, piezo effect
- The role of sensors in engine management
- Inductive and Hall-effect speed sensors
- Measurement of throttle settings: throttle valve switches and potentiometers
- Air-flow measurement via heater filament and hot-film sensors
- Pressure measurement in the intake manifold
- Ignition point detection via a knock sensor
- Temperature measurement using NTC and PTC temperature sensors







#### Article no.: SO4204-7F, consisting of

1 x CD with "Sensors in motor vehicles" course 1 x Experiment card "Sensors in motor vehicles"

Optional: Article no.: SO4203-2V

Aluminium carry case for experiment board




# **Three-phase Generator**

Electric Fields Induction Rectification Voltage Generation Control

Nearly all modern motor vehicles are equipped with an alternator for generating the required electrical energy.

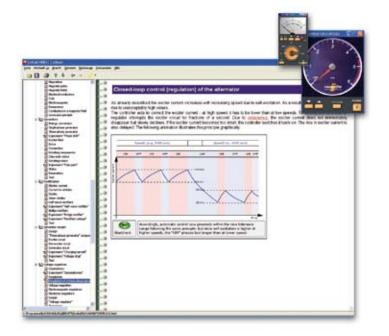
#### **Training contents**

- Principle of a generator
- 3-phase power
- Diodes and rectification
- How an unregulated 3-phase generator works
- Discrete voltage regulator
- Integrated voltage regulator
- How a regulated 3-phase generator works
- Fault diagnosis



#### Article no.: SO4204-7D, consisting of

- 1 x CD with "Three-phase generator" course
- 1 x Experiment card "Rectifiers for motor vehicles"
- 1 x Experiment card "Three-phase generator for motor vehicles"
- 1 x Experiment card "Voltage regulator for motor vehicles"





# Pulse-width Modulated Signal in Automotive Engineering

## Principles of PWM Power Saving Diagnostics

Many actuators in vehicles need to perform in a variety of ways. Some actuators need to respond to a range of inputs rather than a simple on or off. Such devices are controlled using pulse-width modulated signals.

#### **Training contents**

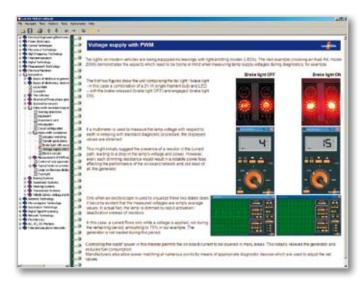
- The principle of PWM
- Uses of PWM in vehicles
- Controlling the power consumption of electrical loads using PWM
- Measurement of characteristic parameters for a PWM signals: frequency, amplitude, mark-space ratio
- Pulse widths, edges and signal forms
- Control and operating circuits
- Measurement of PWM signals
- Diagnostics for PWM-controlled components



#### Article no.: SO4204-7J, consisting of

1 x CD with "PWM signals in automotive engineering" course 1 x Experiment card "FET amplifier output stage"

When taking this course, it is recommended that an external 12-15 V power supply (e.g. LN CO3216-1C) be used.





# **Communication via CAN Bus**

## Bus Levels CAN Protocol Programming Diagnostics

A modern motor vehicle possesses a large number of electronic control units communicating with each other constantly via digital bus systems.

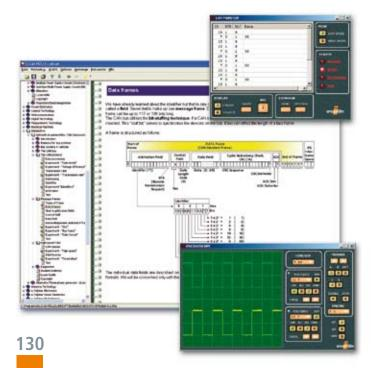
#### **Training contents**

- Reasons for using bus systems in motor vehicles
- Topology and components of the CAN system used in vehicles
- Differences between low-speed and high-speed CAN
- Electrical properties of a CAN bus
- Data rate, identifiers, addressing and arbitration (low-speed and high-speed CAN)
- Structure of a packet frame in a CAN message
- Analysis of CAN messages using CAN Monitor or oscilloscope
- Editing and sending CAN messages using a PC
- Fault finding



#### Article no.: SO4204-7K, consisting of

- 1 x CD with "CAN bus" course
- 1 x Experiment card "Car front"
- 1 x Experiment card "Car rear"






# **CAN Bus Training Projects**

## CAN Vehicle Lighting Programming Diagnostics

The training project for lighting supplements the original CAN bus with an interface permitting control of any standard lighting system. The switches and buttons on the cards of the UniTrain-I CAN bus course can be used to operate the lights.

## CAN Comfort Features Programming Diagnostics

The training project for passenger doors integrates an original vehicle door model into the experiment system. This permits control of basic door functions such as electric window winders and electrically adjustable door mirrors using CAN messages as employed in real Volkswagen vehicles. The data traffic occurring on the CAN bus can be analysed with the help of the LabSoft program.



#### Supplement to SO4204-7K Article no.: CO3216-2Z, consisting of

1 x Interface for vehicle lighting (ALC1 Lighting not included)



#### Supplement to SO4204-7K Article no.: SO3216-2Y, consisting of

1 x VW Golf V passenger door



131

## **LIN Bus**

## LIN Protocol Message Structure Bus Components

In addition to a CAN bus, the slightly simpler LIN bus is also used in some vehicles. It is mainly used for safety-related comfort functions.

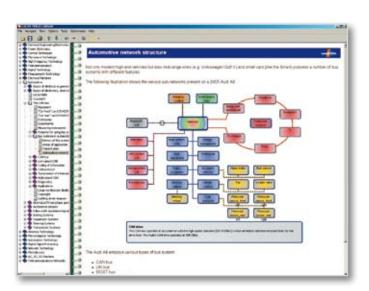
#### **Training contents**

- Development of bus systems in vehicles
- Topology and components of a LIN bus system
- Electrical properties of a LIN bus
- Addressing on a LIN bus
- Master and slave principle
- Investigation of data packets by measurement
- Structure of message frames
- Analysis of LIN messages
- Editing and sending LIN messages
- Fault finding



#### Article no.: SO4204-7E, consisting of

- 1 x CD with "LIN bus" course
- 1 x Experiment card "Controls for door windows and mirrors"
- 1 x Experiment card "Window winding motor"
- 1 x Car door mirror





# **Optical Data Buses for Automotive Applications**

## Optical Transmission of Signals Optical Fibres Bus Systems

Currently optical bus systems are only being used for the socalled "Infotainment systems" in luxury vehicles. However, due to the increasing quantities of data being processed in vehicles, it is likely that optical systems will find more wide-ranging use in future.

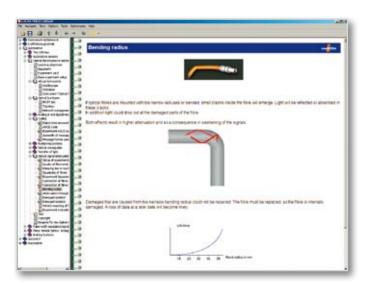
#### **Training contents**

- Data networks in a vehicle
- Reasons for using optical systems in a vehicle
- Fundamentals of a MOST bus
- MOST protocol and controllers
- Diagnosis of a broken ring
- Design of optical fibre systems in motor vehicles
- Optical bus systems in vehicles
- Fundamentals of ray optics (diffraction, reflection)
- Attenuation in an optical fibre
- Electric and optical measurements on optical fibres



#### Article no.: SO4204-7H, consisting of

- 1 x CD with "Optical data buses for automotive applications" course
- 1 x Experiment card "Optical fibre system for a vehicle"
- 1 x Optical gauge
- 2 x Optical fibres






# Airbag, belt tensioners and crash response

### Airbags Belt Tensioners Crash Response

Active safety systems like airbags or belt tensioners have for many years been standard fittings for all sorts of vehicles. In order to ensure that they function correctly, they need to be checked on a regular basis.

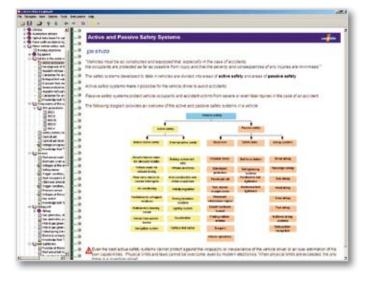
#### **Training contents**

- Active and passive safety systems in a vehicle
- Function of an airbag and belt tensioners
- Safety switches and detonators
- Function of pressure and acceleration sensors
- Measuring acceleration
- Typical crash situations
- Trigger times and sequences of consequences
- Error management for airbag systems
- Fault finding



#### Article no.: SO4204-6Z, consisting of

- 1 x CD with "Airbag, belt tensioners and crash response" course
- 1 x Experiment card "Model vehicle with airbag and belt tensioners"
- 1 x Experiment card "Airbag related sensors"





# **Hybrid Drives in Automobiles**

## **Drive Configurations Operating Modes Electric Drives**

Development and production of hybrid vehicles are logical and necessary measures in view of concerns regarding our earth's future. Low emission and fuel consumption levels set standards for coming generations of modern automobiles.

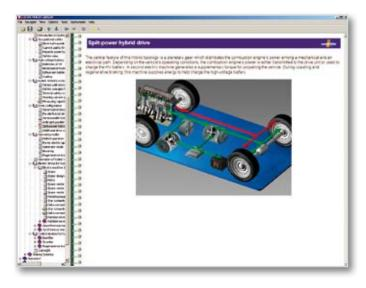
#### **Training contents**

- Safety rules to be observed when working on hybrid vehicles
- Differences between various drive configurations (serial / parallel hybrid systems, mixed hybrids)
- Various operating modes of hybrid drives
- Design and function of electric drives for hybrid vehicles
- Functions of an inverter and intermediate circuit
- Design and function of three-phase machines
- Experimental investigation of a three-phase machine's operating characteristics
- Components forming part of a hybrid vehicle's on-board network
- Measurements of a frequency converter's voltages
- Investigations of energy and power flows



#### Article no.: SO4204-6V, consisting of

- 1 x CD with "Hybrid drives in automobiles" course
- 1 x Experiment card "Three-phase machine" 1 x Experiment card "Self-commutated converter"
- 1 x Experiment card "Frequency converter"
- 1 x Flywheel
- 1 x Set of 3 rotors





# **Pulse Generation and Ignition Systems**

## Coil Ignition Transistor Ignition Engine Management

Petrol-driven internal combustion engines require an ignition system to ignite the mixture of petrol and air. Whereas older vehicles had coil or transistor-triggered spark plugs, the job is mainly accomplished nowadays using engine management systems.

#### **Training contents**

- Voltage and current
- Contact-triggered ignition systems (SZ)
- Transistor ignition and induction sensors (TZ-I)
- Transistor ignition and Hall sensors (TZ-H)
- Distributorless ignition systems (DIS)
- Physical measurements
- Induction
- Hall effect
- Anti-knock control
- Firing angles



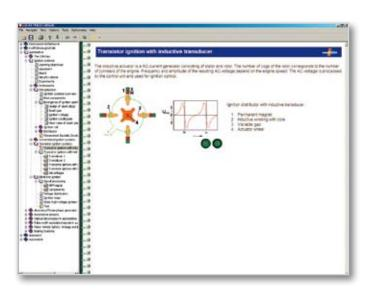
#### Article no.: SO4204-7C, consisting of:

1 x CD with "Pulse generation and ignition systems" course 1 x Experiment board with mechanical model of a crankshaft

and cylinder Optional:

#### Article no.: SO4203-2V

Aluminium carry case for experiment board





# **Common Rail Diesel Injection System**

## Sensors and Actuators High-pressure Pumps Piezo-injectors

The advent of high-pressure injection has allowed diesel engines' emission levels to be lowered progressively. Diesel engines have now attained a market share of almost fifty percent in Europe. The latest common rail systems make it possible to realize unprecedented performance and emission levels.

#### **Training contents**

- Requirements for diesel injection systems
- Introduction to various designs
- Design and function of a common rail system
- Fault localization on a common rail system
- Comparison between the injection characteristics of common rail and conventional systems
- Learning about mixture formation and combustion processes
- Investigation of the fuel system
- Fuel injection
- Low- and high-pressure conveyance
- Electrical tests of injectors
- Investigating the hydraulics of a common rail system



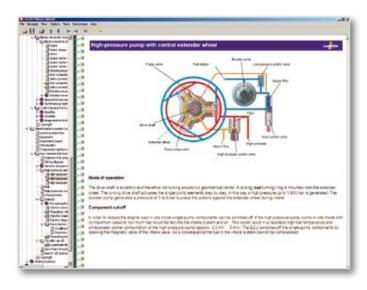
#### Article no.: SO4204-6X, consisting of

1 x CD with "Common rail diesel injection system" course

1 x Experiment board with a mechanical model of a crankshaft and cylinder, as well as an electronic speed gauge

Optional: Article no.: SO4203-2V

Aluminium carry case for the experiment board





# **Solar Technology for Motor Vehicles**

## Function of Solar Cells Energy Conversion Automotive Applications

In the case of motor vehicles too, solar energy can help reduce the consumption of fossil energy and, consequently, CO2 emissions. Due to the limited installation areas available, however, only small electrical consumers can presently be supplied by on-board solar cells.

#### **Training contents**

- Introduction to the design and function of solar cells
- Basic concepts related to solar radiation
- Measurement of no-load voltage and short-circuit current
- Determining a solar cell's efficiency
- Possible applications of solar energy in motor vehicles
- Possible installation points for solar cells in motor vehicles
- Limitations on use of solar energy in motor vehicles
- Investigating a solar facility's operation in direct and storage mode

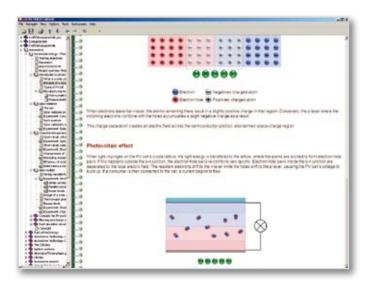


#### Article no.: SO4204-6N, consisting of

- 1 x CD with "Solar energy for motor vehicles" course
- 1 x Experiment board "Photovoltaics"

Optional: Article no.: SO4203-2V

Aluminium carry case for the experiment board





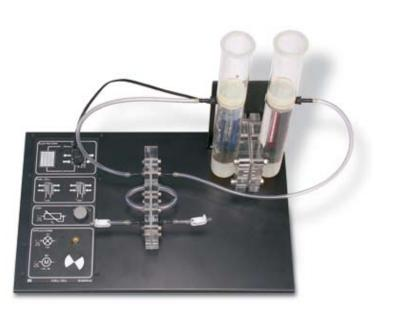
## **Fuel Cells**

## Electricity Generation Components Drive Concepts

Though fuel cells as power sources for electric drives in motor vehicles are still in the trial stage, they offer distinct advantages compared to accumulators: Longer range, less space and energy production directly according to demand. However, one problem that still has to be solved is the need for a broad-based network of hydrogen supply stations.

#### **Training contents**

- Introduction to the design and function of fuel cells
- Components of an automotive fuel-cell drive
- Recording of characteristics
- Advantages and disadvantages of automotive fuel cells
- Description of the chemical processes occurring during electrolysis
- Determining a fuel cell's efficiency
- Investigating series and parallel connections of fuel cells
- Recording an electrolyser's V-I characteristic



#### Article no.: SO4204-6M, consisting of

- 1 x CD with "Fuel cells" course
- 1 x Experiment board with a fuel cell, electrolyser and electrical consumers

Optional: Article no.: SO4203-2V

Aluminium carry case for the experiment board





# **Brake Systems**

### Brake Modules ABS, ESC, TCS Brake Assist

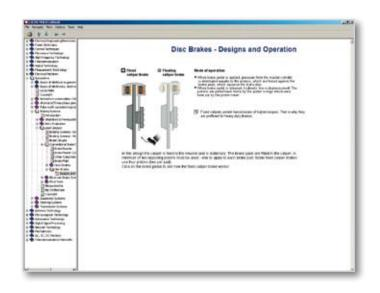
Braking systems are becoming ever more complex in modern vehicles. Use of electronic aids such as ABS, traction control and electronic stability control has become standard practice. Electro-mechanical braking (brake-by-wire) has also reached testing phase and will be appearing in new cars soon.


#### **Training contents**

- Design of braking systems
- Main brake cylinder
- Brake boosters
- Drum brakes
- Disc brakes
- Anti-lock braking system (ABS)
- Traction control (TCS)
- Electronic stability control (ESC)
- Brake assist
- Electro-hydraulic braking
- Electro-mechanical braking

#### Article no.: SO4204-6R, consisting of

1 x CD with "Brake systems" course





# **Chassis Technology**

### Suspension Springs Shock Absorbers

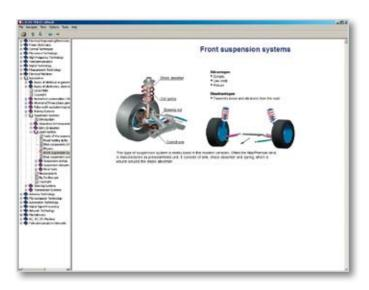
Chassis and suspension systems have to perform a multitude of tasks.For a safe and comfortable journey they have to guarantee good traction while at the same time being able to absorb the impact created by uneven road surfaces.

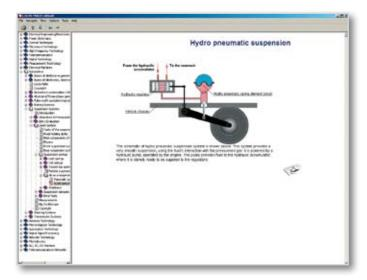
#### **Training contents**

- What a chassis has to do
- Design and components for a chassis suspension
- Front-wheel suspension
- Rear-wheel suspension
- Leaf springs
- Coil springs
- Torsion springs
- Air suspension
- Stabilisers
- Hydraulic shock absorbers
- Telescopic shock absorbers

#### Article no.: SO4204-6S, consisting of

1 x CD with "Chassis technology" course





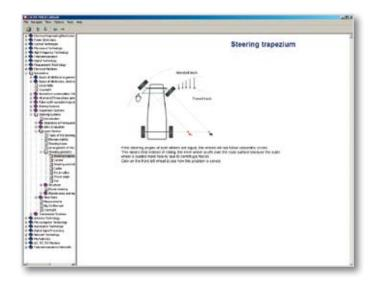
# **Steering and Transmission**

#### **Training contents**

- Design and components of a steering system
- Steering geometry: tracking, camber, castor offset
- Steering axis inclination
- Steering gear and linkage
- Measurement and calibration of steering gear
- Diagnostics

#### Article no.: SO4204-6T, consisting of

1 x CD with course "Steering systems"

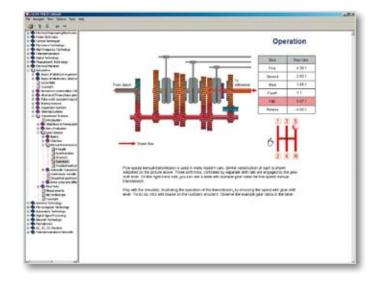


#### **Training contents**

- Design and components of a drive train
- Clutch
- Manual and automatic transmission
- Planetary gears and torque converters
- Continuously variable transmission
- Sequential transmission
- Differential transmission
- Drive shafts
- Front-wheel drive, rear-wheel drive, four-wheel drive

#### Article no.: SO4204-6U, consisting of

1 x CD with "Gearbox and drive train" course



## The Whole is Greater than the Sum of its Parts

### Individual Consultation with Lucas-Nülle

#### Do you require detailed advice or a specific quotation?

#### You can contact us as follows:

 Phone:
 +49 2273 567-0

 Fax:
 +49 2273 567-39

#### Lucas-Nülle stands for tailor-made training systems for vocational training and education in the following areas:

₁∖↓↓∕₁



Installation Engineering



Electrical Power Engineering



Power Electronics, Electrical Machines, Drive Technology

**Electrical and Electronic Circuits** 

**Communications Technology** 



Microcontrollers

Instrumentation





Automation Technology

Electropneumatics, Hydraulics



Automotive Technology



Process Control



Lab Systems

Ask for detailed information via any of the contact methods mentioned above. Our employees will be happy to advise you.

#### Further information on our products can also be found at:

www.lucas-nuelle.com

### Lucas-Nülle Lehr- und Meßgeräte GmbH

Siemensstrasse 2 · D-50170 Kerpen-Sindorf, Germany Tel.: +49 2273 567-0 · Fax: +49 2273 567-39 www.lucas-nuelle.com

